USF2000 Championship

Lap Report **Report:**

Session: USF2000 Test Session 1

Lap Data for Car 1 - Navarro, Ely (R)

May 27, 2021

Lap	Time	Speed	Session Time	Lap TOD	TL	
0	No Time	******	00:07:02	11:11:04	SF	
1	00:24.5469	100.607	00:07:26	11:11:28	SF	
2	00:24.2319	101.915	00:07:51	11:11:52	SF	
3	00:24.5682	100.520	00:08:15	11:12:17	SF	
4	00:24.9645	98.924	00:08:40	11:12:42	SF	
5	00:23.8625	103.493	00:09:04	11:13:06	SF	
6	00:37.9650	65.049	00:09:42	11:13:44	SFP	
7	01:58.2672	20.882	00:11:40	11:15:42	SF	
8	00:23.2535	106.203	00:12:04	11:16:05	SF	
9	00:23.2190	106.361	00:12:27	11:16:28	SF	
10	00:23.5886	104.695	00:12:50	11:16:52	SF	
11	00:24.1488	102.266	00:13:15	11:17:16	SF	
12	00:23.7501	103.983	00:13:38	11:17:40	SF	
13	00:24.1104	102.429	00:14:02	11:18:04	SF	
14	00:24.2278	101.932	00:14:27	11:18:28	SF	
15	00:23.3136	105.930	00:14:50	11:18:52	SF	
16	00:23.1722	106.576	00:15:13	11:19:15	SF	
17	00:23.1952	106.470	00:15:36	11:19:38	SF	
18	00:23.3363	105.827	00:15:60	11:20:01	SF	
19	00:23.3344	105.835	00:16:23	11:20:25	SF	
20	00:23.6742	104.316	00:16:47	11:20:48	SF	
21	00:23.3508	105.761	00:17:10	11:21:12	SF	
22	00:23.2384	106.272	00:17:33	11:21:35	SF	
23	00:23.2909	106.033	00:17:57	11:21:58	SF	
24	00:38.7407	63.747	00:18:35	11:22:37	SFP	
25	02:53.6273	14.224	00:21:29	11:25:31	SF	
26	00:23.1471	106.692	00:21:52	11:25:54	SF	
27	00:23.0638	107.077	00:22:15	11:26:17	SF	
28	00:22.9863	107.438	00:22:38	11:26:40	SF	
29	00:22.9905	107.418	00:23:01	11:27:03	SF	
30	00:23.4904	105.132	00:23:25	11:27:26	SF	
31	00:23.1314	106.764	00:23:48	11:27:49	SF	
32	00:23.0406	107.185	00:24:11	11:28:12	SF	
33	00:23.2663	106.145	00:24:34	11:28:36	SF	
34	00:23.0285	107.241	00:24:57	11:28:59	SF	
35	00:37.6256	65.636	00:25:35	11:29:36	SFP	
36	02:37.2171	15.708	00:28:12	11:32:14	SF	
37	00:23.1233	106.801	00:28:35	11:32:37	SF	
38	00:22.9128	107.783	00:28:58	11:32:60	SF	
39	00:22.9664	107.531	00:29:21	11:33:23	SF	
40	00:23.8548	103.526	00:29:45	11:33:46	SF	
41	00:23.4712	105.218	00:30:08	11:34:10	SF	
42	00:23.1970	106.462	00:30:31	11:34:33	SF	
43	00:23.1088	106.868	00:30:55	11:34:56	SF	
44	00:23.0681	107.057	00:31:18	11:35:19	SF	



Event: Event Test at Lucas Oil Raceway 0.686 mile(s) Track: Lucas Oil Raceway **USF2000** Championship **Report:** Lap Report USF2000 Test Session 1 **Session:** May 27, 2021

Lap Data for Car 1 - Navarro, Ely (R)

			for Car 1 - Navarro, Ely (R)								
Lap	Time	Speed	Session Time	Lap TOD	TL						
45	00:37.3796	66.068	00:31:55	11:35:57	SFP						
46	01:05.8960	37.477	00:33:01	11:37:03	SF						
47	00:23.0574	107.107	00:33:24	11:37:26	SF						
48	00:23.0627	107.082	00:33:47	11:37:49	SF						
49	00:23.2177	106.367	00:34:10	11:38:12	SF						
50	00:23.1666	106.602	00:34:33	11:38:35	SF						
51	00:23.0053	107.349	00:34:56	11:38:58	SF						
52	00:23.0448	107.165	00:35:19	11:39:21	SF						
53	00:23.0232	107.266	00:35:42	11:39:44	SF						
54	00:23.1033	106.894	00:36:06	11:40:07	SF						
55	00:37.1880	66.409	00:36:43	11:40:44	SFP						
56	01:39.5927	24.797	00:38:22	11:42:24	SF						
57	00:22.8133	108.253	00:38:45	11:42:47	SF						
58	00:23.0076	107.338	00:39:08	11:43:10	SF						
59	00:23.0143	107.307	00:39:31	11:43:33	SF						
60	00:23.2086	106.409	00:39:54	11:43:56	SF						
61	00:23.5717	104.770	00:40:18	11:44:20	SF						
62	00:23.6583	104.386	00:40:42	11:44:43	SF						
63	00:23.6747	104.314	00:41:05	11:45:07	SF						
64	00:23.4445	105.338	00:41:29	11:45:30	SF						
65	00:23.3251	105.877	00:41:52	11:45:54	SF						
66	00:23.4013	105.533	00:42:15	11:46:17	SF						
67	00:23.2402	106.264	00:42:39	11:46:40	SF						
68	00:23.2900	106.037	00:43:02	11:47:04	SF						
69	00:23.5460	104.884	00:43:26	11:47:27	SF						
70	00:36.5000	67.660	00:44:02	11:48:04	SFP						

ERTIR

USFZDDL

0.686 mile(s)

ERTIR

Best Lap

USFZ

Report: Lap Report

USF2000 Test Session 1 **Session:**

May 27, 2021

Lap Data for Car 10 - Siegel, Nolan

ai iu - Siege	, Notali					Desi La
Lap	Time	Speed	Session Time	Lap TOD	TL	
0	No Time	******	00:06:59	11:11:01	SF	
1	00:23.1901	106.494	00:07:22	11:11:24	SF	
2	00:23.7613	103.934	00:07:46	11:11:48	SF	
3	00:23.4355	105.379	00:08:10	11:12:11	SF	
4	00:23.6022	104.634	00:08:33	11:12:35	SF	
5	00:35.2417	70.076	00:09:08	11:13:10	SFP	
6	02:51.8893	14.367	00:12:00	11:16:02	SF	
7	00:23.2550	106.197	00:12:23	11:16:25	SF	
8	00:23.0521	107.131	00:12:47	11:16:48	SF	
9	00:23.3071	105.959	00:13:10	11:17:12	SF	
10	00:23.6093	104.603	00:13:33	11:17:35	SF	
11	00:22.9656	107.535	00:13:56	11:17:58	SF	
12	00:22.9296	107.704	00:14:19	11:18:21	SF	
13	00:22.9630	107.547	00:14:42	11:18:44	SF	
14	00:22.8193	108.224	00:15:05	11:19:07	SF	
15	00:22.8078	108.279	00:15:28	11:19:30	SF	
16	00:22.8982	107.851	00:15:51	11:19:52	SF	
17	00:42.6401	57.917	00:16:33	11:20:35	SFP	
18	02:25.8804	16.929	00:18:59	11:23:01	SF	
19	00:22.8670	107.998	00:19:22	11:23:24	SF	
20	00:22.7320	108.640	00:19:45	11:23:47	SF	
21	00:22.9057	107.816	00:20:08	11:24:10	SF	
22	00:23.7408	104.023	00:20:32	11:24:33	SF	
23	00:22.7306	108.646	00:20:54	11:24:56	SF	
24	00:22.7508	108.550	00:21:17	11:25:19	SF	
25	00:22.6656	108.958	00:21:40	11:25:41	SF	
26	00:37.5181	65.824	00:22:17	11:26:19	SFP	
27	02:25.0431	17.027	00:24:42	11:28:44	SF	
28	00:23.2109	106.398	00:25:06	11:29:07	SF	
29	00:22.5531	109.502	00:25:28	11:29:30	SF	
30	00:22.5668	109.435	00:25:51	11:29:52	SF	
31	00:22.5128	109.698	00:26:13	11:30:15	SF	
32	00:37.5865	65.704	00:26:51	11:30:52	SFP	
33	02:12.8689	18.587	00:29:04	11:33:05	SF	
34	00:22.7731	108.444	00:29:26	11:33:28	SF	
35	00:22.6597	108.986	00:29:49	11:33:51	SF	
36	00:22.5416	109.557	00:30:12	11:34:13	SF	
37	00:22.5106	109.708	00:30:34	11:34:36	SF	
38	00:36.4157	67.817	00:31:11	11:35:12	SFP	
39	03:44.0077	11.025	00:34:55	11:38:56	SF	
40	00:22.5283	109.622	00:35:17	11:39:19	SF	
41	00:22.3761	110.368	00:35:39	11:39:41	SF	
42	00:37.4884	65.876	00:36:17	11:40:19	SFP	

USF2000 Championship

Event: Event Test at Lucas Oil Raceway Track: Lucas Oil Raceway **USF2000** Championship **Report:** Lap Report

USF2000 Test Session 1 Session:

Lap Data for Car 11 - Campbell, Prescott

a for Car	11 - Campb	oell, Prescott					Best Lap
	Lap	Time	Speed	Session Time	Lap TOD	TL	
	0	No Time	******	00:00:36	11:04:38	SF	
	1	00:41.2369	59.888	00:01:17	11:05:19	SFP	
	2	05:37.8505	7.310	00:06:55	11:10:57	SF	
	3	00:24.0565	102.658	00:07:19	11:11:21	SF	
	4	00:24.2085	102.014	00:07:43	11:11:45	SF	
	5	00:23.7723	103.886	00:08:07	11:12:09	SF	
	6	00:23.8229	103.665	00:08:31	11:12:33	SF	
	7	00:23.8829	103.405	00:08:55	11:12:57	SF	
	8	00:23.3549	105.742	00:09:18	11:13:20	SF	
	9	00:38.0536	64.898	00:09:56	11:13:58	SFP	
	10	01:53.9867	21.666	00:11:50	11:15:52	SF	
	11	00:22.9089	107.801	00:12:13	11:16:15	SF	
	12	00:22.9084	107.803	00:12:36	11:16:38	SF	
	13	00:23.0295	107.236	00:12:59	11:17:01	SF	
	14	00:23.4161	105.466	00:13:23	11:17:24	SF	
	15	00:23.4770	105.192	00:13:46	11:17:48	SF	
	16	00:23.4179	105.458	00:14:10	11:18:11	SF	
	17	00:23.3039	105.974	00:14:33	11:18:34	SF	
	18	00:23.1731	106.572	00:14:56	11:18:58	SF	
	19	00:23.2677	106.139	00:15:19	11:19:21	SF	
	20	00:22.8875	107.902	00:15:42	11:19:44	SF	
	21	00:22.7806	108.408	00:16:05	11:20:07	SF	
	22	00:22.7394	108.604	00:16:28	11:20:29	SF	
	23	00:22.8144	108.247	00:16:50	11:20:52	SF	
	24	00:39.7968	62.055	00:17:30	11:21:32	SFP	
	25	03:06.1343	13.268	00:20:36	11:24:38	SF	
	26	00:22.6795	108.891	00:20:59	11:25:01	SF	
	27	00:22.5781	109.380	00:21:22	11:25:23	SF	
	28	00:22.6357	109.102	00:21:44	11:25:46	SF	
	29	00:37.5384	65.789	00:22:22	11:26:23	SFP	
	30	02:52.3053	14.333	00:25:14	11:29:16	SF	
	31	00:24.1318	102.338	00:25:38	11:29:40	SF	
	32	00:22.6333	109.114	00:26:01	11:30:03	SF	
	33	00:22.8693	107.988	00:26:24	11:30:25	SF	
	34	00:22.5912	109.317	00:26:46	11:30:48	SF	
	35	00:22.5963	109.292	00:27:09	11:31:11	SF	
	36	00:22.8798	107.938	00:27:32	11:31:33	SF	
	37	00:39.2179	62.971	00:28:11	11:32:13	SFP	
	38	02:32.8237	16.160	00:30:44	11:34:46	SF	
	39	00:22.5866	109.339	00:31:06	11:35:08	SF	
	40	00:22.5592	109.472	00:31:29	11:35:31	SF	
	41	00:22.5406	109.562	00:31:52	11:35:53	SF	
	42	00:22.7391	108.606	00:32:14	11:36:16	SF	
	43	00:22.6685	108.944	00:32:37	11:36:39	SF	
	44	00:22.7468	108.569	00:32:60	11:37:01	SF	
	45	00:22.8274	108.186	00:33:23	11:37:24	SF	



ERTIR

May 27, 2021

Timing and Scoring Information provided by Indy Racing Information System - Copyright INDYCAR 2021

Event:	Event Test at Lucas Oil Raceway		
Track:	Lucas Oil Raceway	0.686 mile(s)	COOPERTIRES
Report:	Lap Report	USF2000 Championship	CHAMPIONSHIP
Session:	USF2000 Test Session 1	May 27, 2021	
Lan Data for	Car 11 - Campbell, Prescott		Best Lap

Lap	Time	Speed	Session Time	Lap TOD	TL
46	00:38.7164	63.787	00:34:01	11:38:03	SFP
47	02:46.5791	14.825	00:36:48	11:40:49	SF
48	00:22.7025	108.781	00:37:11	11:41:12	SF
49	00:22.5863	109.341	00:37:33	11:41:35	SF
50	00:22.6072	109.240	00:37:56	11:41:57	SF
51	00:22.5472	109.530	00:38:18	11:42:20	SF
52	00:22.9058	107.815	00:38:41	11:42:43	SF
53	00:36.4037	67.839	00:39:18	11:43:19	SFP
54	03:05.7769	13.293	00:42:23	11:46:25	SF
55	00:23.5053	105.066	00:42:47	11:46:49	SF
56	00:22.4659	109.927	00:43:09	11:47:11	SF
57	00:22.8702	107.983	00:43:32	11:47:34	SF
58	00:22.5326	109.601	00:43:55	11:47:56	SF
59	00:22.5009	109.756	00:44:17	11:48:19	SF
60	00:22.4727	109.893	00:44:40	11:48:41	SF
61	00:38.8678	63.538	00:45:19	11:49:20	SFP

Track: Lucas Oil Raceway

Report: Lap Report

USF2000 Test Session 1 **Session:**

Lap Data for Car 12 - Porto, Kiko

ar 12 - Porto,	Kiko					
Lap	Time	Speed	Session Time	Lap TOD	TL	
0	No Time	*****	00:00:34	11:04:36	SF	
1	00:25.6585	96.249	00:01:00	11:05:02	SF	
2	00:40.8777	60.414	00:01:41	11:05:43	SFP	
3	05:12.5989	7.900	00:06:53	11:10:55	SF	
4	00:24.7455	99.800	00:07:18	11:11:20	SF	
5	00:24.0152	102.835	00:07:42	11:11:44	SF	
6	00:41.1205	60.058	00:08:23	11:12:25	SFP	
7	04:48.9794	8.546	00:13:12	11:17:14	SF	
8	00:23.9215	103.238	00:13:36	11:17:38	SF	
9	00:23.4935	105.118	00:13:60	11:18:01	SF	
10	00:23.1890	106.499	00:14:23	11:18:25	SF	
11	00:24.4059	101.189	00:14:47	11:18:49	SF	
12	00:23.3691	105.678	00:15:11	11:19:12	SF	
13	00:39.4693	62.570	00:15:50	11:19:52	SFP	
13	02:40.0789	15.427	00:18:30	11:22:32	SF	
14	02:40:0789	101.933	00:18:54	11:22:56	SF	
					SF	
16	00:23.0458	107.161	00:19:18	11:23:19	SF	
17	00:23.0138	107.310	00:19:41	11:23:42	SF	
18	00:22.8745	107.963	00:20:03	11:24:05		
19	00:23.2593	106.177	00:20:27	11:24:28	SF	
20	00:23.8089	103.726	00:20:50	11:24:52	SF	
21	00:23.0003	107.373	00:21:13	11:25:15	SF	
22	00:22.8956	107.864	00:21:36	11:25:38	SF	
23	00:22.9004	107.841	00:21:59	11:26:01	SF	
24	00:38.1847	64.675	00:22:37	11:26:39	SFP	
25	02:04.8768	19.776	00:24:42	11:28:44	SF	
26	00:24.0158	102.832	00:25:06	11:29:08	SF	
27	00:23.0532	107.126	00:25:29	11:29:31	SF	
28	00:23.0795	107.004	00:25:53	11:29:54	SF	
29	00:23.0280	107.243	00:26:16	11:30:17	SF	
30	00:23.0786	107.008	00:26:39	11:30:40	SF	
31	00:23.4467	105.328	00:27:02	11:31:04	SF	
32	00:41.6284	59.325	00:27:44	11:31:45	SFP	
33	04:12.4737	9.782	00:31:56	11:35:58	SF	
34	00:23.2630	106.160	00:32:19	11:36:21	SF	
35	00:23.0606	107.092	00:32:42	11:36:44	SF	
36	00:23.1869	106.508	00:33:06	11:37:07	SF	
37	00:23.0796	107.004	00:33:29	11:37:30	SF	
38	00:38.5021	64.142	00:34:07	11:38:09	SFP	
39	01:48.3839	22.786	00:35:56	11:39:57	SF	
40	00:25.2083	97.968	00:36:21	11:40:22	SF	
41	00:23.2050	106.425	00:36:44	11:40:46	SF	
42	00:22.9862	107.438	00:37:07	11:41:09	SF	
43	00:23.1478	106.688	00:37:30	11:41:32	SF	
44	00:39.1664	63.054	00:38:09	11:42:11	SFP	
45	02:29.7575	16.491	00:40:39	11:44:41	SF	



May 27, 2021

Timing and Scoring Information provided by Indy Racing Information System - Copyright INDYCAR 2021

Event:	Event Test at Lucas Oil Raceway		
Track:	Lucas Oil Raceway	0.686 mile(s)	PER TIRE≦
Report:	Lap Report		HAMPIONSHIP
Session:	USF2000 Test Session 1	May 27, 2021	

Lap Data for Car 12 - Porto, Kiko

						1
Lap	Time	Speed	Session Time	Lap TOD	TL	
46	00:24.1452	102.281	00:41:03	11:45:05	SF	
47	00:23.1895	106.496	00:41:26	11:45:28	SF	
48	00:23.1844	106.520	00:41:50	11:45:51	SF	
49	00:39.8127	62.030	00:42:29	11:46:31	SFP	

0.686 mile(s)

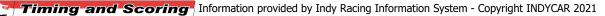
Report: Lap Report

USF2000 Test Session 1 Session:

Lap Data for Car 16 - Vaccaro, Kent (R)

6 - Vacca	ro, Kent (R)				
Lap	Time	Speed	Session Time	Lap TOD	TL
0	No Time	******	00:00:15	11:04:17	SFP
1	00:44.8579	55.054	00:01:00	11:05:02	SF
2	00:24.4626	100.954	00:01:25	11:05:26	SF
3	00:23.4791	105.183	00:01:48	11:05:50	SF
4	00:23.1932	106.479	00:02:11	11:06:13	SF
5	00:23.0471	107.154	00:02:34	11:06:36	SF
6	00:23.3786	105.635	00:02:58	11:06:59	SF
7	00:23.3574	105.731	00:03:21	11:07:23	SF
8	00:23.1431	106.710	00:03:44	11:07:46	SF
9	00:23.1017	106.901	00:04:07	11:08:09	SF
10	00:27.5482	89.647	00:04:35	11:08:37	SF
11	06:14.6352	6.592	00:10:50	11:14:51	SFP
12	00:34.3996	71.792	00:11:24	11:15:26	SF
13	00:23.5663	104.794	00:11:48	11:15:49	SF
14	00:23.3860	105.602	00:12:11	11:16:13	SF
15	00:23.5424	104.900	00:12:34	11:16:36	SF
16	00:23.3505	105.762	00:12:58	11:16:59	SF
17	00:23.6622	104.369	00:13:22	11:17:23	SF
18	00:23.9939	102.926	00:13:46	11:17:47	SF
10	00:23.6086	102.920	00:14:09	11:18:11	SF
20	00:23.4495	104.000	00:14:33	11:18:34	SF
20	00:23.3581	105.728	00:14:56	11:18:58	SF
21	00:23.3581	102.634	00:15:20	11:19:22	SF
23	00:23.4791	105.183	00:15:43	11:19:45	SF
24	00:23.4811	105.174	00:16:07	11:20:09	SF
25	00:23.3828	105.616	00:16:30	11:20:32	SF
26	00:23.2751	106.105	00:16:54	11:20:55	SF
27	00:23.2332	106.296	00:17:17	11:21:18	SF
28	00:23.2761	106.100	00:17:40	11:21:42	SF
29	00:23.2656	106.148	00:18:03	11:22:05	SF
30	04:47.2954	8.596	00:22:51	11:26:52	SFP
31	00:32.6517	75.635	00:23:23	11:27:25	SF
32	00:23.1905	106.492	00:23:47	11:27:48	SF
33	00:23.0852	106.978	00:24:10	11:28:11	SF
34	00:23.0243	107.261	00:24:33	11:28:34	SF
35	00:22.9837	107.450	00:24:56	11:28:57	SF
36	00:22.9827	107.455	00:25:19	11:29:20	SF
37	00:23.1211	106.812	00:25:42	11:29:43	SF
38	00:23.0797	107.003	00:26:05	11:30:06	SF
39	00:23.4443	105.339	00:26:28	11:30:30	SF
40	00:24.0853	102.536	00:26:52	11:30:54	SF
41	00:23.3055	105.966	00:27:16	11:31:17	SF
42	00:23.1810	106.536	00:27:39	11:31:40	SF
43	00:23.3438	105.793	00:28:02	11:32:04	SF
44	05:36.3037	7.343	00:33:38	11:37:40	SFP
45	00:32.6615	75.612	00:34:11	11:38:13	SF





Event:Event Test at Lucas Oil RacewayTrack:Lucas Oil Raceway0.686 mile(s)Report:Lap ReportUSF2000 ChampionshipSession:USF2000 Test Session 1May 27, 2021

Lap Data for Car 16 - Vaccaro, Kent (R)

	Lap	Time	Speed	Session Time	Lap TOD	TL
	46	00:23.6441	104.449	00:34:35	11:38:36	SF
	47	00:23.2844	106.062	00:34:58	11:38:60	SF
	48	00:23.1930	106.480	00:35:21	11:39:23	SF
	49	00:23.1192	106.820	00:35:44	11:39:46	SF
	50	00:23.0968	106.924	00:36:07	11:40:09	SF
	51	00:23.2963	106.008	00:36:31	11:40:32	SF
	52	00:24.8878	99.229	00:36:56	11:40:57	SF
	53	00:23.4180	105.457	00:37:19	11:41:21	SF
	54	00:23.2002	106.447	00:37:42	11:41:44	SF
	55	00:23.5441	104.893	00:38:06	11:42:07	SF
	56	00:24.1035	102.458	00:38:30	11:42:32	SF
	57	00:23.7049	104.181	00:38:54	11:42:55	SF
	58	00:23.5588	104.827	00:39:17	11:43:19	SF
	59	00:24.1492	102.264	00:39:41	11:43:43	SF
	60	00:23.9438	103.142	00:40:05	11:44:07	SF
	61	00:24.0871	102.528	00:40:29	11:44:31	SF
	62	00:23.6930	104.233	00:40:53	11:44:55	SF
	63	00:24.2518	101.832	00:41:17	11:45:19	SF
	64	00:23.7493	103.986	00:41:41	11:45:43	SF
	65	00:23.3410	105.805	00:42:04	11:46:06	SF
	66	00:23.1720	106.577	00:42:28	11:46:29	SF
	67	00:23.0197	107.282	00:42:51	11:46:52	SF
	68	00:23.0406	107.185	00:43:14	11:47:15	SF
	69	00:23.3046	105.970	00:43:37	11:47:39	SF
	70	00:23.1898	106.495	00:44:00	11:48:02	SF
	71	00:23.3148	105.924	00:44:23	11:48:25	SF
	72	00:23.3162	105.918	00:44:47	11:48:48	SF
	73	00:23.2698	106.129	00:45:10	11:49:12	SF

ERTIF

Event: Event Test at Lucas Oil Raceway 0.686 mile(s) Track: Lucas Oil Raceway USFC **USF2000** Championship **Report:** Lap Report USF2000 Test Session 1 **Session:** May 27, 2021

Lap Data for Car 19 - Byrd, Nathan (R)

ta for Car	19 - Byrd, I	Nathan (R)					Best Lap
	Lap	Time	Speed	Session Time	Lap TOD	TL	
	0	No Time	******	00:00:12	11:04:14	SFP	
	1	00:43.5552	56.700	00:00:56	11:04:58	SF	
	2	00:24.7614	99.736	00:01:21	11:05:22	SF	
	3	00:24.7718	99.694	00:01:46	11:05:47	SF	
	4	00:24.2172	101.977	00:02:10	11:06:11	SF	
	5	00:24.1940	102.075	00:02:34	11:06:36	SF	
	6	00:24.3379	101.471	00:02:58	11:06:60	SF	
	7	00:23.8094	103.724	00:03:22	11:07:24	SF	
	8	00:23.6883	104.254	00:03:46	11:07:47	SF	
	9	00:23.6671	104.347	00:04:09	11:08:11	SF	
	10	00:27.1039	91.116	00:04:37	11:08:38	SF	
	11	02:28.6890	16.609	00:07:05	11:11:07	SFP	
	12	00:38.4923	64.158	00:07:44	11:11:45	SF	
	13	00:24.6078	100.358	00:08:08	11:12:10	SF	
	14	00:24.0602	102.643	00:08:32	11:12:34	SF	
	15	00:24.1257	102.364	00:08:56	11:12:58	SF	
	16	00:24.4197	101.131	00:09:21	11:13:23	SF	
	17	00:24.3960	101.230	00:09:45	11:13:47	SF	
	18	00:24.4597	100.966	00:10:10	11:14:11	SF	
	19	00:24.0524	102.676	00:10:34	11:14:35	SF	
	20	00:24.6675	100.116	00:10:58	11:15:00	SF	
	21	00:24.1819	102.126	00:11:23	11:15:24	SF	
	22	00:24.0490	102.690	00:11:47	11:15:48	SF	
	23	00:23.9799	102.986	00:12:11	11:16:12	SF	
	24	00:24.0856	102.534	00:12:35	11:16:36	SF	
	25	00:23.9412	103.153	00:12:59	11:17:00	SF	
	26	00:23.6779	104.300	00:13:22	11:17:24	SF	
	27	00:24.0937	102.500	00:13:46	11:17:48	SF	
	28	00:24.6430	100.215	00:14:11	11:18:13	SF	
	29	00:24.0076	102.867	00:14:35	11:18:37	SF	
	30	00:24.2442	101.864	00:14:59	11:19:01	SF	
	31	00:24.1518	102.253	00:15:24	11:19:25	SF	
	32	07:34.3529	5.435	00:22:58	11:26:60	SFP	
	33	00:38.2183	64.618	00:23:36	11:27:38	SF	
	34	00:24.1300	102.346	00:24:00	11:28:02	SF	
	35	00:24.0611	102.639	00:24:24	11:28:26	SF	
	36	00:24.0340	102.754	00:24:48	11:28:50	SF	
	37	00:24.0471	102.698	00:25:12	11:29:14	SF	
	38	00:24.0653	102.621	00:25:36	11:29:38	SF	
	39	00:23.8307	103.631	00:26:00	11:30:02	SF	
	40	00:24.0398	102.730	00:26:24	11:30:26	SF	
	41	00:23.7964	103.780	00:26:48	11:30:50	SF	
	42	00:23.9469	103.128	00:27:12	11:31:14	SF	
	43	00:23.9788	102.991	00:27:36	11:31:38	SF	
	44	00:23.9236	103.229	00:27:60	11:32:02	SF	
	45	00:23.6722	104.325	00:28:24	11:32:25	SF	

Timing and Scoring Information provided by Indy Racing Information System - Copyright INDYCAR 2021

ERTIR

Event:	Event Test at Lucas Oil Raceway		
Track:	Lucas Oil Raceway	0.686 mile(s)	
Report:	Lap Report	USF2000 Championship	CHAMPIONSHIP
Session:	USF2000 Test Session 1	May 27, 2021	
Lan Data for	Car 19 - Byrd, Nathan (R)		Best Lap

Lap	Time	Speed	Session Time	Lap TOD	TL
46	00:24.1255	102.365	00:28:48	11:32:49	SF
47	00:23.9197	103.245	00:29:12	11:33:13	SF
48	00:24.0572	102.655	00:29:36	11:33:37	SF
49	05:29.6235	7.492	00:35:05	11:39:07	SFP
50	00:37.0294	66.693	00:35:42	11:39:44	SF
51	00:24.4766	100.896	00:36:07	11:40:09	SF
52	00:23.6048	104.623	00:36:30	11:40:32	SF
53	00:23.3239	105.883	00:36:54	11:40:55	SF
54	00:23.4097	105.495	00:37:17	11:41:19	SF
55	00:23.4399	105.359	00:37:41	11:41:42	SF
56	00:23.8573	103.515	00:38:05	11:42:06	SF
57	00:23.9925	102.932	00:38:29	11:42:30	SF
58	00:24.0942	102.498	00:38:53	11:42:54	SF
59	00:24.1997	102.051	00:39:17	11:43:18	SF
60	00:24.2665	101.770	00:39:41	11:43:43	SF
61	00:24.0131	102.844	00:40:05	11:44:07	SF
62	00:24.0522	102.677	00:40:29	11:44:31	SF
63	00:24.1409	102.299	00:40:53	11:44:55	SF

0.686 mile(s)

Report: Lap Report

USF2000 Test Session 1 Session:

Lap Data for Car 2 - Nepveu, Thomas (R)

2 - Nepveu	, Thomas (R)				
Lap	Time	Speed	Session Time	Lap TOD	TL
0	No Time	******	00:00:07	11:04:08	SFP
1	00:44.9165	54.982	00:00:52	11:04:53	SF
2	01:46.2263	23.248	00:02:38	11:06:39	SFP
3	00:34.2886	72.024	00:03:12	11:07:14	SF
4	00:24.6085	100.356	00:03:37	11:07:38	SF
5	00:24.4610	100.961	00:04:01	11:08:03	SF
6	00:25.4816	96.917	00:04:27	11:08:28	SF
7	02:00.1522	20.554	00:06:27	11:10:28	SFP
8	00:37.6215	65.643	00:07:04	11:11:06	SF
9	00:23.9060	103.305	00:07:28	11:11:30	SF
	00:23.9000	103.303	00:07:52	11:11:54	SF
					SF
11	00:23.9992	102.903	00:08:16	11:12:18	
12	00:24.2330	101.911	00:08:41	11:12:42	SF
13	00:24.6050	100.370	00:09:05	11:13:07	SF
14	00:24.4732	100.910	00:09:30	11:13:31	SF
15	00:24.2277	101.933	00:09:54	11:13:56	SF
16	00:24.3182	101.554	00:10:18	11:14:20	SF
17	00:24.5889	100.436	00:10:43	11:14:45	SF
18	00:24.4186	101.136	00:11:07	11:15:09	SF
19	00:24.5764	100.487	00:11:32	11:15:34	SF
20	00:24.5247	100.698	00:11:56	11:15:58	SF
21	00:23.9881	102.951	00:12:20	11:16:22	SF
22	00:23.8916	103.367	00:12:44	11:16:46	SF
23	02:28.7717	16.600	00:15:13	11:19:15	SFP
24	00:33.4236	73.888	00:15:47	11:19:48	SF
25	00:23.8343	103.615	00:16:10	11:20:12	SF
26	00:23.5837	104.716	00:16:34	11:20:36	SF
27	00:23.8947	103.353	00:16:58	11:20:59	SF
28	00:23.7337	104.055	00:17:22	11:21:23	SF
29	00:23.7225	104.104	00:17:45	11:21:47	SF
30	00:23.5866	104.704	00:18:09	11:22:11	SF
31	00:23.7082	104.166	00:18:33	11:22:34	SF
32	00:23.4430	105.345	00:18:56	11:22:58	SF
33	00:23.9109	103.283	00:19:20	11:23:22	SF
34	00:23.6018	104.636	00:19:44	11:23:45	SF
35	00:23.9995	102.902	00:20:08	11:24:09	SF
36	00:24.7139	99.928	00:20:32	11:24:34	SF
37	01:39.8784	24.726	00:22:12	11:26:14	SFP
38	00:32.8989	75.066	00:22:45	11:26:47	SF
39	00:23.8217	103.670	00:23:09	11:27:10	SF
40	00:23.5147	105.024	00:23:32	11:27:34	SF
40	00:23.5341	103.024	00:23:56	11:27:58	SF
					SF
42	00:23.6372	104.479	00:24:20	11:28:21	
43	00:24.0837	102.542	00:24:44	11:28:45	SF
44	00:23.6639	104.361	00:25:07	11:29:09	SF
45	00:23.6829	104.278	00:25:31	11:29:33	SF



Timing and Scoring Information provided by Indy Racing Information System - Copyright INDYCAR 2021



Event: Event Test at Lucas Oil Raceway 0.686 mile(s) Track: Lucas Oil Raceway **Report:** Lap Report

USF2000 Test Session 1 **Session:**

Lap Data for Car 2 - Nepveu, Thomas (R)

Lap	Time	Speed	Session Time	Lap TOD	TL
46	00:23.8741	103.443	00:25:55	11:29:56	SF
47	00:23.9178	103.254	00:26:19	11:30:20	SF
48	00:23.6486	104.429	00:26:42	11:30:44	SF
49	00:23.8633	103.489	00:27:06	11:31:08	SF
50	00:23.6802	104.290	00:27:30	11:31:32	SF
51	05:43.1580	7.197	00:33:13	11:37:15	SFP
52	00:39.5865	62.385	00:33:53	11:37:54	SF
53	00:25.1136	98.337	00:34:18	11:38:19	SF
54	00:24.4779	100.891	00:34:42	11:38:44	SF
55	00:23.9530	103.102	00:35:06	11:39:08	SF
56	00:24.1084	102.437	00:35:30	11:39:32	SF
57	00:23.8001	103.764	00:35:54	11:39:56	SF
58	00:23.7496	103.985	00:36:18	11:40:20	SF
59	00:23.7112	104.153	00:36:42	11:40:43	SF
60	00:24.0697	102.602	00:37:06	11:41:07	SF
61	00:24.1877	102.101	00:37:30	11:41:32	SF
62	00:23.5071	105.058	00:37:53	11:41:55	SF
63	00:23.9778	102.995	00:38:17	11:42:19	SF
64	03:05.9146	13.284	00:41:23	11:45:25	SFP
65	00:34.0624	72.502	00:41:57	11:45:59	SF
66	00:23.8717	103.453	00:42:21	11:46:23	SF
67	00:23.6505	104.421	00:42:45	11:46:46	SF
68	00:23.7329	104.058	00:43:09	11:47:10	SF
69	00:24.1604	102.217	00:43:33	11:47:34	SF
70	00:23.6096	104.602	00:43:56	11:47:58	SF
71	00:23.5031	105.076	00:44:20	11:48:21	SF
72	00:23.3893	105.587	00:44:43	11:48:45	SF
73	00:23.7178	104.124	00:45:07	11:49:09	SF

May 27, 2021

Best Lap

USF2000 Championship

Timing and Scoring Information provided by Indy Racing Information System - Copyright INDYCAR 2021



USF2000 Championship

Report: Lap Report

USF2000 Test Session 1 **Session:**

May 27, 2021

Lap Data for Car 22 - Sundaramoorthy, Yuven

0 No Time ******* 00:00:30 11:04:32 SF 1 00:24,0724 102,251 00:00:55 11:04:56 SF 2 00:23,0820 106.992 00:01:42 11:06:43 SF 3 00:23,0820 106.992 00:01:42 11:06:43 SF 6 00:22,7602 108.505 00:02:50 11:06:52 SF 7 00:22,6578 108.996 00:03:13 11:07:15 SF 8 00:22,30470 107.155 00:03:59 11:08:01 SF 9 00:23,0470 107.155 00:03:59 11:08:01 SF 10 00:32,170 104.156 00:04:23 11:08:02 SF 11 00:52,990 44.659 00:05:18 11:09:20 SF 13 00:24,301 101:50 00:07:15 11:11:17 SF 14 00:33.646 103.527 00:10:34 11:14:36 SF 15 01:53.2415 21.000 <td< th=""><th>2 - Sunda</th><th>aramoorthy, Yu</th><th>iven</th><th></th><th></th><th></th></td<>	2 - Sunda	aramoorthy, Yu	iven			
0 100,023,0724 0024,0724 102,591 00,00,055 110,456 SF 2 00,24,0724 102,591 00,00,055 110,0530 SF 3 00,23,0820 106,992 00,01,42 11,06,06 SF 5 00,22,9127 107,783 00,02,28 11,06,629 SF 6 00,22,9127 107,783 00,02,28 11,06,52 SF 7 00,22,26578 108,996 00,03,13 11,07,155 SF 9 00,23,0470 107,155 00,03,66 11,06,52 SF 10 00,23,7107 104,156 00,04,23 11,08,24 SF 11 00,55,2990 44,659 00,06,518 11,10,920 SF 13 00,24,301 101,504 00,07,15 11,11,1177 SF 14 00,38,4469 64,234 00,07,54 11,11,1177 SF 14 00,23,5177 105,010 00,10,10 11,14,12 SF 15 01,53,	Lap	Time	Speed	Session Time	Lap TOD	TL
2 00:24,1000 102,473 00:01:19 11:05:20 SF 3 00:23,0020 106,992 00:01:42 11:05:43 SF 4 00:23,0138 107.310 00:02:05 11:06:06 SF 5 00:22,9127 107.783 00:02:28 11:06:29 SF 6 00:22,7602 108.505 00:03:36 11:07:38 SF 9 00:23,0470 107.155 00:03:99 11:08:01 SF 10 00:23,0470 107.155 00:03:99 11:08:01 SF 11 00:52,2990 44.659 00:05:11 11:11:17 SF 13 00:24,3301 101:504 00:07:15 11:11:17 SF 14 00:38,4469 64.234 00:07:15 11:11:17:15 SF 15 01:53,2415 21.808 00:09:47 11:13:48 SF 15 01:33,2415 01:03:41 11:14:36 SF 16 00:23,28247 103:657 00:10:34 <td>0</td> <td>No Time</td> <td>******</td> <td>00:00:30</td> <td>11:04:32</td> <td>SF</td>	0	No Time	******	00:00:30	11:04:32	SF
3 00.23.0820 106.992 00.01.42 11.05.43 SF 4 00.23.0138 107.310 00.02.055 11.06.06 SF 5 00.22.7602 108.505 00.02.28 11.06.29 SF 7 00.22.6578 108.996 00.03.13 11.07.15 SF 8 00.22.30470 107.155 00.03.59 11.08.01 SF 9 00.23.0470 107.155 00.03.59 11.08.01 SF 10 00.23.7107 104.156 00.04.23 11.08.24 SF 11 00.55.2990 44.659 00.05.18 11.09.20 SFP 12 01.32.6793 26.647 00.06.51 11.11.55 SFP 13 00.24.301 101.504 00.07.76 11.11.15 SF 14 00.38.4469 64.234 00.07.54 11.11.438 SF 16 00.23.8247 103.657 00.10.34 11.14.460 SF 17 00.23.8247 103.657 <td>1</td> <td>00:24.0724</td> <td>102.591</td> <td>00:00:55</td> <td>11:04:56</td> <td>SF</td>	1	00:24.0724	102.591	00:00:55	11:04:56	SF
4 00:23.0138 107.310 00:02.05 11:06:06 SF 5 00:22.9127 107.783 00:02:28 11:06:29 SF 6 00:22.67602 108.505 00:02:30 11:06:52 SF 7 00:22.678 108.996 00:03:36 11:07:38 SF 9 00:23.0470 107.155 00:03:59 11:08:01 SF 10 00:23.0470 107.155 00:04:23 11:08:24 SF 11 00:55.2990 44.659 00:06:18 11:09:20 SF 13 00:24.3301 101.504 00:07:15 11:11:17 SF 14 00:38.469 64.234 00:07:54 11:11:12 SF 15 01:53.2415 21.808 00:09:47 11:13:48 SF 16 00:23.577 105.010 00:10:10 11:14:12 SF 17 00:23.846 103.527 00:10:38 11:14:60 SF 21 00:23.1375 10:537	2	00:24.1000	102.473	00:01:19	11:05:20	SF
5 00:22.9127 107.783 00:02:28 11:06:29 SF 6 00:22.6578 108.996 00:03:50 11:06:52 SF 7 00:22.6578 108.996 00:03:36 11:07:15 SF 9 00:23.0470 107.155 00:03:36 11:07:38 SF 9 00:23.0470 107.155 00:03:36 11:09:24 SF 10 00:23.7107 104.456 00:04:23 11:09:24 SF 11 00:52.990 44.659 00:07:54 11:11:052 SFF 12 01:32.6793 26.647 00:07:54 11:11:177 SF 14 00:38.4469 64.234 00:07:54 11:11:13:48 SFF 15 01:53.2415 21.808 00:09:47 11:14:36 SF 16 00:23.8177 105.010 00:10:03 11:11:14:36 SF 16 00:23.8247 103.657 00:10:58 11:11:4:60 SF 17 00:23.8247 103.6	3	00:23.0820	106.992	00:01:42	11:05:43	SF
5 00:22.9127 107.783 00:02:28 11:06:29 SF 6 00:22.6578 108.996 00:03:50 11:06:52 SF 7 00:22.6578 108.996 00:03:36 11:07:15 SF 9 00:23.0470 107.155 00:03:36 11:07:38 SF 9 00:23.0470 107.155 00:03:36 11:09:24 SF 10 00:23.7107 104.456 00:04:23 11:09:24 SF 11 00:52.990 44.659 00:07:54 11:11:052 SFF 12 01:32.6793 26.647 00:07:54 11:11:177 SF 14 00:38.4469 64.234 00:07:54 11:11:13:48 SFF 15 01:53.2415 21.808 00:09:47 11:14:36 SF 16 00:23.8177 105.010 00:10:03 11:11:14:36 SF 16 00:23.8247 103.657 00:10:58 11:11:4:60 SF 17 00:23.8247 103.6	4	00:23.0138	107.310	00:02:05	11:06:06	SF
6 00:22.7602 108.505 00:02:50 11:06:52 SF 7 00:22.6578 108.996 00:03:13 11:07:15 SF 8 00:22.0470 107.155 00:03:59 11:08:01 SF 9 00:23.0470 104.156 00:04:23 11:08:24 SF 11 00:55.2990 44.659 00:06:18 11:09:20 SFP 12 01:32.6793 26.647 00:06:51 11:11:05 SFF 13 00:24.3301 101.504 00:07:15 11:11:17 SF 14 00:38.4469 64.234 00:07:44 11:11:15 SFP 15 01:53.2415 21.808 00:09:47 11:13:48 SF 16 00:23.8247 103.657 00:10:34 11:14:12 SF 17 00:23.8247 103.657 00:11:21 11:15:33 SF 20 00:23.2891 106.133 00:11:21 11:16:33 SF 21 00:23.031 107.20	5	00:22.9127	107.783	00:02:28		SF
7 00:22.6578 108.996 00:03:13 11:07:15 SF 8 00:22.9513 107.602 00:03:36 11:07:38 SF 9 00:23.0470 107.155 00:03:59 11:08:01 SF 10 00:23.7107 104.156 00:04:23 11:08:24 SF 11 00:55.2990 44.659 00:05:18 11:09:20 SFP 12 01:32.6793 26.647 00:06:51 11:10:52 SF 13 00:24.3301 101.504 00:07:54 11:11:17 SF 14 00:38.4469 64.234 00:07:54 11:14:12 SF 15 01:53.2415 21.808 00:09:47 11:13:48 SF 16 00:23.8247 103.657 00:10:58 11:14:60 SF 19 00:23.24375 105.370 00:11:21 11:15:23 SF 21 00:23.0682 107.056 00:12:31 11:16:10 SF 22 00:23.0682 107.056						
8 00:22.9513 107.602 00:03:36 11:07:38 SF 9 00:23.0470 107.155 00:03:59 11:08:01 SF 10 00:23.0470 104.156 00:04:23 11:08:01 SF 11 00:55.2990 44.659 00:05:18 11:09:20 SFP 12 01:32.6793 26.647 00:06:51 11:10:52 SF 13 00:24.3301 101.504 00:07:54 11:11:17 SF 14 00:38.4469 64.234 00:07:54 11:11:438 SF 16 00:23.5177 105.010 00:10:10 11:14:12 SF 17 00:23.8247 103.657 00:10:58 11:14:60 SF 19 00:23.4375 106.327 00:11:21 11:15:23 SF 20 00:23.2689 106.133 00:11:24 11:16:10 SF 21 00:23.0681 107.553 00:12:34 11:16:10 SF 22 00:23.0331 107.220 <td>7</td> <td></td> <td>108.996</td> <td></td> <td></td> <td>SF</td>	7		108.996			SF
9 00:23.0470 107.155 00:03:59 11:08:01 SF 10 00:23.7107 104.156 00:04:23 11:08:24 SF 11 00:55.2990 44.659 00:05:18 11:09:20 SFP 12 01:32.6793 26.647 00:06:51 11:10:52 SF 13 00:24.3301 101.504 00:07:55 11:11:17 SF 14 00:38.4459 64.234 00:07:54 11:11:155 SFP 15 01:53.2415 21.808 00:09:47 11:13:48 SF 16 00:23.6546 103.527 00:10:34 11:14:60 SF 18 00:23.8247 103.657 00:10:58 11:14:60 SF 20 00:23.2689 106.133 00:11:21 11:15:23 SF 21 00:23.0682 107.056 00:12:31 11:16:10 SF 22 00:23.0682 107.656 00:12:31 11:16:10 SF 24 00:23.031 107.220 <td></td> <td></td> <td></td> <td></td> <td></td> <td></td>						
10 00:23.7107 104.156 00:04:23 11:08:24 SF 11 00:55.2990 44.659 00:05:18 11:09:20 SFP 12 01:32.6793 26.647 00:06:51 11:10:52 SF 13 00:24.3301 101.504 00:07:15 11:11:155 SFP 14 00:38.4469 64.234 00:07:54 11:13:48 SF 16 00:23.5177 105.010 00:10:10 11:14:12 SF 17 00:23.8546 103.527 00:10:34 11:14:60 SF 19 00:23.4375 105.370 00:11:21 11:15:23 SF 20 00:23.2689 106.133 00:11:24 11:16:10 SF 21 00:23.0682 107.056 00:12:31 11:16:10 SF 23 00:22.9618 107.553 00:12:34 11:16:56 SF 24 00:23.031 107.20 00:13:40 11:17:19 SF 25 00:22.9816 107.460 </td <td></td> <td></td> <td></td> <td></td> <td></td> <td></td>						
11 00:55:2990 44.659 00:05:18 11:09:20 SFP 12 01:32:6793 26.647 00:06:51 11:10:52 SF 13 00:24:3301 101:504 00:07:15 11:11:11:55 SFP 14 00:38:4469 64:234 00:07:54 11:11:15:55 SFP 15 01:53:2416 21:808 00:09:47 11:13:48 SF 16 00:23:517 10:5101 00:10:10 11:14:12 SF 17 00:23:8546 103:527 00:10:34 11:14:60 SF 18 00:23:847 103:657 00:11:21 11:15:23 SF 20 00:23:2689 106:133 00:11:26 11:16:10 SF 21 00:23:211 106:352 00:12:31 11:16:10 SF 22 00:23:082 107:056 00:12:31 11:16:33 SF 23 00:22:9816 107:460 00:13:40 11:17:19 SF 24 00:23:082 106:030						
12 01:32.6793 26.647 00:06:51 11:10:52 SF 13 00:24.3301 101.504 00:07:15 11:11:17 SF 14 00:38.4469 64.234 00:07:54 11:11:155 SFP 15 01:53.2415 21.808 00:09:47 11:14:348 SF 16 00:23.8247 103.657 00:10:34 11:14:36 SF 17 00:23.8247 103.657 00:10:34 11:14:36 SF 18 00:23.8247 103.657 00:11:21 11:15:23 SF 20 00:23.2689 106.133 00:11:21 11:15:46 SF 21 00:23.0882 107.056 00:12:31 11:16:10 SF 22 00:23.0331 107.220 00:13:17 11:17:19 SF 24 00:23.0331 107.200 00:13:40 11:17:42 SF 25 00:22.9816 107.460 00:14:03 11:18:05 SF 27 00:23.0855 106.930						
13 00:24.3301 101.504 00:07:15 11:11:17 SF 14 00:38.4469 64.234 00:07:54 11:11:55 SFP 15 01:53.2415 21.808 00:09:47 11:13:48 SF 16 00:23.5177 105.010 00:10:10 11:14:12 SF 17 00:23.8546 103.527 00:10:34 11:14:36 SF 18 00:23.8475 105.370 00:11:21 11:15:23 SF 20 00:23.2689 106.133 00:11:21 11:16:10 SF 21 00:23.0882 107.056 00:12:31 11:16:10 SF 23 00:22.9618 107.553 00:12:54 11:16:56 SF 24 00:23.0331 107.20 00:13:40 11:17:19 SF 25 00:22.9816 107.660 00:13:40 11:17:19 SF 25 00:23.0955 106:930 00:14:03 11:18:05 SF 27 00:23.0863 104.263 </td <td></td> <td></td> <td></td> <td></td> <td></td> <td></td>						
14 00:38.4469 64.234 00:07:54 11:11:55 SFP 15 01:53.2415 21.808 00:09:47 11:13:48 SF 16 00:23.5177 105.010 00:10:10 11:14:12 SF 17 00:23.8546 103.527 00:10:34 11:14:60 SF 18 00:23.4375 105.370 00:11:21 11:15:23 SF 20 00:23.2689 106.133 00:11:45 11:16:46 SF 21 00:23.2689 106.133 00:12:08 11:16:10 SF 22 00:23.0682 107.056 00:12:31 11:16:33 SF 23 00:22.9618 107.553 00:12:54 11:16:56 SF 24 00:23.031 107.220 00:13:17 11:17:19 SF 25 00:22.9816 107.460 00:13:40 11:18:25 SF 27 00:23.0863 104.263 00:14:27 11:18:28 SF 28 00:23.3072 105.593 </td <td></td> <td></td> <td></td> <td></td> <td></td> <td></td>						
15 01:53.2415 21.808 00:09:47 11:13:48 SF 16 00:23.5177 105.010 00:10:10 11:14:12 SF 17 00:23.8546 103.527 00:10:34 11:14:36 SF 18 00:23.8247 103.657 00:10:58 11:14:60 SF 19 00:23.4375 105.370 00:11:21 11:15:33 SF 20 00:23.2689 106.133 00:11:45 11:16:33 SF 21 00:23.0682 107.056 00:12:31 11:16:33 SF 23 00:22.0618 107.553 00:12:54 11:16:36 SF 24 00:23.031 107.220 00:13:17 11:17:19 SF 25 00:22.9816 107.460 00:13:40 11:18:28 SF 26 00:23.0879 105.593 00:14:53 11:18:28 SF 28 00:23.3879 105.593 00:14:53 11:19:15 SF 29 00:23.3021 105.695 </td <td></td> <td></td> <td></td> <td></td> <td></td> <td></td>						
16 00:23.5177 105.010 00:10:10 11:14:12 SF 17 00:23.8546 103.527 00:10:34 11:14:60 SF 18 00:23.8247 103.657 00:10:58 11:14:60 SF 19 00:23.4375 105.370 00:11:21 11:15:23 SF 20 00:23.2689 106.133 00:11:45 11:16:10 SF 21 00:23.0682 107.056 00:12:31 11:16:33 SF 22 00:23.0682 107.056 00:12:31 11:16:66 SF 23 00:22.9618 107.553 00:12:54 11:16:56 SF 24 00:23.031 107.220 00:13:40 11:17:42 SF 25 00:22.9816 107.460 00:14:03 11:18:05 SF 27 00:23.0855 106.930 00:14:27 11:18:28 SF 28 00:23.3879 105.593 00:14:27 11:18:28 SF 30 00:23.2934 106.021<						
17 00:23.8546 103.527 00:10:34 11:14:36 SF 18 00:23.8247 103.657 00:10:58 11:14:60 SF 19 00:23.4375 105.370 00:11:21 11:15:23 SF 20 00:23.2689 106.133 00:11:45 11:16:10 SF 21 00:23.2211 106.352 00:12:31 11:16:33 SF 22 00:23.0682 107.056 00:12:31 11:16:66 SF 22 00:23.031 107.220 00:13:17 11:17:19 SF 24 00:23.031 107.220 00:13:40 11:17:42 SF 25 00:22.9816 107.460 00:14:03 11:18:05 SF 27 00:23.0855 106.930 00:14:03 11:18:28 SF 28 00:23.3879 105.593 00:14:50 11:18:25 SF 29 00:23.2894 106.021 00:15:37 11:19:38 SF 31 00:23.3072 105.959 </td <td></td> <td></td> <td></td> <td></td> <td></td> <td></td>						
18 00:23.8247 103.657 00:10:58 11:14:60 SF 19 00:23.4375 105.370 00:11:21 11:15:23 SF 20 00:23.2689 106.133 00:11:45 11:16:10 SF 21 00:23.2211 106.352 00:12:08 11:16:10 SF 22 00:23.0682 107.056 00:12:31 11:16:33 SF 23 00:22.9618 107.553 00:12:54 11:16:56 SF 24 00:23.0331 107.220 00:13:40 11:17:42 SF 25 00:22.9816 107.460 00:14:03 11:18:05 SF 27 00:23.0855 106.930 00:14:03 11:18:28 SF 28 00:23.3879 105.593 00:14:50 11:18:52 SF 29 00:23.3289 105.860 00:15:13 11:19:15 SF 31 00:23.3072 105.959 00:16:00 11:20:20 SF 32 00:23.3662 105.691						
19 00:23.4375 105.370 00:11:21 11:15:23 SF 20 00:23.2689 106.133 00:11:45 11:16:46 SF 21 00:23.2211 106.352 00:12:08 11:16:10 SF 22 00:23.0682 107.056 00:12:31 11:16:33 SF 23 00:22.9618 107.553 00:12:54 11:16:66 SF 24 00:23.031 107.220 00:13:17 11:17:19 SF 25 00:22.9816 107.460 00:13:40 11:17:42 SF 26 00:23.0955 106.930 00:14:03 11:18:05 SF 27 00:23.6863 104.263 00:14:27 11:18:28 SF 28 00:23.3879 105.593 00:14:50 11:18:52 SF 30 00:23.2934 106.021 00:15:37 11:19:38 SF 31 00:23.3072 105.959 00:16:00 11:20:02 SF 32 00:23.3071 105.959<						
20 00:23.2689 106.133 00:11:45 11:15:46 SF 21 00:23.2211 106.352 00:12:08 11:16:10 SF 22 00:23.0682 107.056 00:12:31 11:16:33 SF 23 00:22.9618 107.553 00:12:54 11:16:56 SF 24 00:23.0331 107.220 00:13:17 11:17:19 SF 25 00:22.9816 107.460 00:13:40 11:16:05 SF 26 00:23.0955 106.930 00:14:03 11:18:05 SF 27 00:23.6863 104.263 00:14:27 11:18:28 SF 28 00:23.3879 105.593 00:14:50 11:19:15 SF 30 00:23.2934 106.021 00:15:37 11:19:38 SF 31 00:23.072 105.959 00:16:00 11:20:02 SF 32 00:23.3662 105.691 00:16:23 11:20:104 SFF 33 00:38.6403 63.913						
2100:23.2211106.35200:12:0811:16:10SF2200:23.0682107.05600:12:3111:16:33SF2300:22.9618107.55300:12:5411:16:56SF2400:23.0331107.22000:13:1711:17:19SF2500:22.9816107.46000:13:4011:17:42SF2600:23.0955106.93000:14:0311:18:05SF2700:23.6863104.26300:14:2711:18:28SF2800:23.3879105.59300:14:5011:18:52SF2900:23.3289105.86000:15:1311:19:15SF3000:23.2934106.02100:15:3711:19:38SF3100:23.3072105.95900:16:0011:20:02SF3200:23.3071105.69100:16:2311:20:25SF3300:38.640363.91300:17:0211:21:04SFP3402:53.091114.26800:19:5511:23:57SF3500:22.8054108.29000:20:1811:24:20SF3600:22.7934108.34700:20:4111:25:05SF3800:22.8364108.14300:21:2711:25:28SF3900:22.8334108.14300:21:2711:26:37SF4000:22.9323107.69100:22:1211:26:14SF4100:22.8082108.27700:22:5811:26:37SF4200:29.08210						
22 00:23.0682 107.056 00:12:31 11:16:33 SF 23 00:22.9618 107.553 00:12:54 11:16:56 SF 24 00:23.0331 107.220 00:13:17 11:17:19 SF 25 00:22.9816 107.460 00:13:40 11:17:42 SF 26 00:23.0955 106.930 00:14:03 11:18:05 SF 27 00:23.6863 104.263 00:14:27 11:18:28 SF 28 00:23.3879 105.593 00:14:50 11:18:28 SF 29 00:23.3289 105.860 00:15:13 11:19:15 SF 30 00:23.0934 106.021 00:15:37 11:19:38 SF 31 00:23.072 105.959 00:16:00 11:20:02 SF 32 00:23.062 105.691 00:16:23 11:20:25 SF 33 00:38.6403 63.913 00:17:02 11:21:04 SFP 34 02:53.0911 14.268 <td></td> <td></td> <td></td> <td></td> <td></td> <td></td>						
2300:22.9618107.55300:12:5411:16:56SF2400:23.0331107.22000:13:1711:17:19SF2500:22.9816107.46000:13:4011:17:42SF2600:23.0955106.93000:14:0311:18:05SF2700:23.6863104.26300:14:2711:18:28SF2800:23.3879105.59300:14:5011:18:52SF2900:23.3289105.86000:15:1311:19:15SF3000:23.2934106.02100:15:3711:19:38SF3100:23.3072105.95900:16:0011:20:02SF3200:23.3662105.69100:16:2311:20:25SF3300:38.640363.91300:17:0211:21:04SFP3402:53.091114.26800:19:5511:23:57SF3500:22.8054108.29000:20:1811:24:20SF3600:22.7934108.34700:21:0411:25:05SF3900:22.8364108.14300:21:2711:25:14SF3900:22.8334108.15700:21:14911:25:15SF4000:22.9323107.69100:22:1211:26:14SF4100:22.8431108.11100:22:3511:26:37SF4200:22.8082108.27700:22:5811:26:60SF4300:39.062063.22300:23:3711:27:39SFP						
2400:23.0331107.22000:13:1711:17:19SF2500:22.9816107.46000:13:4011:17:42SF2600:23.0955106.93000:14:0311:18:05SF2700:23.6863104.26300:14:2711:18:28SF2800:23.3879105.59300:14:5011:18:52SF2900:23.3289105.86000:15:1311:19:15SF3000:23.2934106.02100:15:3711:19:38SF3100:23.3072105.95900:16:0011:20:02SF3200:23.3662105.69100:16:2311:20:25SF3300:38.640363.91300:17:0211:21:04SFP3402:53.091114.26800:19:5511:23:57SF3500:22.8054108.29000:20:1811:24:20SF3700:22.9050107.81900:21:0411:25:05SF3800:22.8344108.14300:21:2711:25:28SF3900:22.8344108.15700:21:4911:25:51SF4000:22.9323107.69100:22:1211:26:14SF4100:22.8431108.11100:22:3511:26:37SF4200:22.8082108.27700:22:5811:26:60SF4300:39.062063.22300:23:3711:27:39SFP						
2500:22.9816107.46000:13:4011:17:42SF2600:23.0955106.93000:14:0311:18:05SF2700:23.6863104.26300:14:2711:18:28SF2800:23.3879105.59300:14:5011:18:52SF2900:23.3289105.86000:15:1311:19:15SF3000:23.2934106.02100:15:3711:19:38SF3100:23.3072105.95900:16:0011:20:02SF3200:23.3662105.69100:16:2311:20:25SF3300:38.640363.91300:17:0211:21:04SFP3402:53.091114.26800:19:5511:23:57SF3500:22.8054108.29000:20:1811:24:20SF3600:22.7934108.34700:20:4111:25:05SF3800:22.8054108.14300:21:2711:25:28SF3900:22.8334108.15700:21:4911:25:51SF4000:22.9323107.69100:22:3511:26:37SF4100:22.8431108.11100:22:3511:26:37SF4200:22.8082108.27700:22:5811:26:60SF4300:39.062063.22300:23:3711:27:39SFP	23	00:22.9618				
2600:23.0955106.93000:14:0311:18:05SF2700:23.6863104.26300:14:2711:18:28SF2800:23.3879105.59300:14:5011:18:52SF2900:23.3289105.86000:15:1311:19:15SF3000:23.2934106.02100:15:3711:19:38SF3100:23.3072105.95900:16:0011:20:02SF3200:23.3662105.69100:16:2311:20:25SF3300:38.640363.91300:17:0211:21:04SFP3402:53.091114.26800:19:5511:23:57SF3500:22.8054108.29000:20:1811:24:20SF3600:22.7934108.34700:20:4111:25:05SF3800:22.8364108.14300:21:2711:25:28SF3900:22.8334108.15700:21:4911:25:51SF4000:22.9323107.69100:22:3511:26:37SF4100:22.8082108.27700:22:5811:26:00SF4300:39.062063.22300:23:3711:27:39SF						
2700:23.6863104.26300:14:2711:18:28SF2800:23.3879105.59300:14:5011:18:52SF2900:23.3289105.86000:15:1311:19:15SF3000:23.2934106.02100:15:3711:19:38SF3100:23.3072105.95900:16:0011:20:02SF3200:23.3662105.69100:16:2311:20:25SF3300:38.640363.91300:17:0211:21:04SFP3402:53.091114.26800:19:5511:23:57SF3500:22.8054108.29000:20:1811:24:20SF3600:22.7934108.34700:20:4111:25:05SF3800:22.8364108.14300:21:2711:25:28SF3900:22.8334108.15700:21:4911:25:51SF4000:22.9323107.69100:22:3511:26:37SF4100:22.8082108.27700:22:5811:26:60SF4300:39.062063.22300:23:3711:27:39SFP	25	00:22.9816	107.460	00:13:40	11:17:42	SF
2800:23.3879105.59300:14:5011:18:52SF2900:23.3289105.86000:15:1311:19:15SF3000:23.2934106.02100:15:3711:19:38SF3100:23.3072105.95900:16:0011:20:02SF3200:23.3662105.69100:16:2311:20:25SF3300:38.640363.91300:17:0211:21:04SFP3402:53.091114.26800:19:5511:23:57SF3500:22.8054108.29000:20:1811:24:20SF3600:22.7934108.34700:20:4111:25:05SF3800:22.8054108.14300:21:0411:25:28SF3900:22.8334108.15700:21:4911:25:51SF4000:22.9323107.69100:22:1211:26:14SF4100:22.8082108.27700:22:5811:26:37SF4300:39.062063.22300:23:3711:27:39SFF	26	00:23.0955			11:18:05	
2900:23.3289105.86000:15:1311:19:15SF3000:23.2934106.02100:15:3711:19:38SF3100:23.3072105.95900:16:0011:20:02SF3200:23.3662105.69100:16:2311:20:25SF3300:38.640363.91300:17:0211:21:04SFP3402:53.091114.26800:19:5511:23:57SF3500:22.8054108.29000:20:1811:24:20SF3600:22.7934108.34700:20:4111:25:05SF3800:22.8054108.14300:21:2711:25:28SF3900:22.8334108.15700:21:4911:25:51SF4000:22.9323107.69100:22:1211:26:14SF4100:22.8082108.27700:22:5811:26:37SF4300:39.062063.22300:23:3711:27:39SFP	27	00:23.6863	104.263	00:14:27	11:18:28	SF
3000:23.2934106.02100:15:3711:19:38SF3100:23.3072105.95900:16:0011:20:02SF3200:23.3662105.69100:16:2311:20:25SF3300:38.640363.91300:17:0211:21:04SFP3402:53.091114.26800:19:5511:23:57SF3500:22.8054108.29000:20:1811:24:20SF3600:22.7934108.34700:20:4111:24:42SF3700:22.9050107.81900:21:0411:25:05SF3800:22.8364108.14300:21:2711:25:28SF3900:22.8334108.15700:21:4911:25:51SF4000:22.9323107.69100:22:1211:26:14SF4100:22.8082108.27700:22:5811:26:60SF4300:39.062063.22300:23:3711:27:39SFP	28	00:23.3879	105.593	00:14:50	11:18:52	SF
3100:23.3072105.95900:16:0011:20:02SF3200:23.3662105.69100:16:2311:20:25SF3300:38.640363.91300:17:0211:21:04SFP3402:53.091114.26800:19:5511:23:57SF3500:22.8054108.29000:20:1811:24:20SF3600:22.7934108.34700:20:4111:25:05SF3700:22.9050107.81900:21:0411:25:05SF3800:22.8364108.14300:21:2711:25:51SF3900:22.8334108.15700:21:4911:25:51SF4000:22.9323107.69100:22:1211:26:14SF4100:22.8431108.11100:22:3511:26:37SF4200:39.062063.22300:23:3711:27:39SFP	29	00:23.3289	105.860	00:15:13	11:19:15	SF
3200:23.3662105.69100:16:2311:20:25SF3300:38.640363.91300:17:0211:21:04SFP3402:53.091114.26800:19:5511:23:57SF3500:22.8054108.29000:20:1811:24:20SF3600:22.7934108.34700:20:4111:24:42SF3700:22.9050107.81900:21:0411:25:05SF3800:22.8364108.14300:21:2711:25:28SF3900:22.8334108.15700:21:4911:25:51SF4000:22.9323107.69100:22:1211:26:14SF4100:22.8082108.27700:22:5811:26:60SF4300:39.062063.22300:23:3711:27:39SFP	30	00:23.2934	106.021	00:15:37	11:19:38	SF
3300:38.640363.91300:17:0211:21:04SFP3402:53.091114.26800:19:5511:23:57SF3500:22.8054108.29000:20:1811:24:20SF3600:22.7934108.34700:20:4111:24:42SF3700:22.9050107.81900:21:0411:25:05SF3800:22.8364108.14300:21:2711:25:28SF3900:22.8334108.15700:21:4911:25:51SF4000:22.9323107.69100:22:1211:26:14SF4100:22.8431108.11100:22:3511:26:37SF4200:22.8082108.27700:22:5811:26:60SF4300:39.062063.22300:23:3711:27:39SFP	31	00:23.3072	105.959	00:16:00	11:20:02	SF
3402:53.091114.26800:19:5511:23:57SF3500:22.8054108.29000:20:1811:24:20SF3600:22.7934108.34700:20:4111:24:42SF3700:22.9050107.81900:21:0411:25:05SF3800:22.8364108.14300:21:2711:25:28SF3900:22.8334108.15700:21:4911:25:51SF4000:22.9323107.69100:22:1211:26:14SF4100:22.8431108.11100:22:3511:26:37SF4200:22.8082108.27700:22:5811:26:60SF4300:39.062063.22300:23:3711:27:39SFP	32	00:23.3662	105.691	00:16:23	11:20:25	SF
3500:22.8054108.29000:20:1811:24:20SF3600:22.7934108.34700:20:4111:24:42SF3700:22.9050107.81900:21:0411:25:05SF3800:22.8364108.14300:21:2711:25:28SF3900:22.8334108.15700:21:4911:25:51SF4000:22.9323107.69100:22:1211:26:14SF4100:22.8431108.11100:22:3511:26:37SF4200:22.8082108.27700:22:5811:26:60SF4300:39.062063.22300:23:3711:27:39SFP	33	00:38.6403	63.913	00:17:02	11:21:04	SFP
3600:22.7934108.34700:20:4111:24:42SF3700:22.9050107.81900:21:0411:25:05SF3800:22.8364108.14300:21:2711:25:28SF3900:22.8334108.15700:21:4911:25:51SF4000:22.9323107.69100:22:1211:26:14SF4100:22.8431108.11100:22:3511:26:37SF4200:22.8082108.27700:22:5811:26:60SF4300:39.062063.22300:23:3711:27:39SFP	34	02:53.0911	14.268	00:19:55	11:23:57	SF
3700:22.9050107.81900:21:0411:25:05SF3800:22.8364108.14300:21:2711:25:28SF3900:22.8334108.15700:21:4911:25:51SF4000:22.9323107.69100:22:1211:26:14SF4100:22.8431108.11100:22:3511:26:37SF4200:22.8082108.27700:22:5811:26:60SF4300:39.062063.22300:23:3711:27:39SFP	35	00:22.8054	108.290	00:20:18	11:24:20	SF
3800:22.8364108.14300:21:2711:25:28SF3900:22.8334108.15700:21:4911:25:51SF4000:22.9323107.69100:22:1211:26:14SF4100:22.8431108.11100:22:3511:26:37SF4200:22.8082108.27700:22:5811:26:60SF4300:39.062063.22300:23:3711:27:39SFP	36	00:22.7934	108.347	00:20:41	11:24:42	SF
3900:22.8334108.15700:21:4911:25:51SF4000:22.9323107.69100:22:1211:26:14SF4100:22.8431108.11100:22:3511:26:37SF4200:22.8082108.27700:22:5811:26:60SF4300:39.062063.22300:23:3711:27:39SFP	37	00:22.9050	107.819	00:21:04	11:25:05	SF
3900:22.8334108.15700:21:4911:25:51SF4000:22.9323107.69100:22:1211:26:14SF4100:22.8431108.11100:22:3511:26:37SF4200:22.8082108.27700:22:5811:26:60SF4300:39.062063.22300:23:3711:27:39SFP	38	00:22.8364	108.143	00:21:27		SF
4000:22.9323107.69100:22:1211:26:14SF4100:22.8431108.11100:22:3511:26:37SF4200:22.8082108.27700:22:5811:26:60SF4300:39.062063.22300:23:3711:27:39SFP						
41 00:22.8431 108.111 00:22:35 11:26:37 SF 42 00:22.8082 108.277 00:22:58 11:26:60 SF 43 00:39.0620 63.223 00:23:37 11:27:39 SFP						
42 00:22.8082 108.277 00:22:58 11:26:60 SF 43 00:39.0620 63.223 00:23:37 11:27:39 SFP						
43 00:39.0620 63.223 00:23:37 11:27:39 SFP						
44 02:49.7586 14.548 00:26:27 11:30:28 SF		02:49.7586	14.548		11:30:28	SFF
44 02:49.7586 14.548 00:26:27 11:30:28 SF 45 00:22.7459 108.573 00:26:49 11:30:51 SF						

Timing and Scoring Information provided by Indy Racing Information System - Copyright INDYCAR 2021



Track:

Report: Lap Report

USF2000 Test Session 1 Session:

Lap Data for Car 22 - Sundaramoorthy, Yuven

ta for Car	a for Car 22 - Sundaramoorthy, Yuven										
	Lap	Time	Speed	Session Time	Lap TOD	TL					
	46	00:22.8310	108.169	00:27:12	11:31:14	SF					
	47	00:23.7399	104.027	00:27:36	11:31:38	SF					
	48	00:23.2064	106.419	00:27:59	11:32:01	SF					
	49	00:23.0515	107.134	00:28:22	11:32:24	SF					
	50	00:23.0931	106.941	00:28:45	11:32:47	SF					
	51	00:23.3690	105.678	00:29:09	11:33:10	SF					
	52	00:38.6693	63.865	00:29:47	11:33:49	SFP					
	53	01:56.9204	21.122	00:31:44	11:35:46	SF					
	54	00:22.9049	107.820	00:32:07	11:36:09	SF					
	55	00:23.3839	105.611	00:32:31	11:36:32	SF					
	56	00:22.7218	108.689	00:32:53	11:36:55	SF					
	57	00:22.7256	108.670	00:33:16	11:37:18	SF					
	58	00:22.7230	108.683	00:33:39	11:37:40	SF					
	59	00:22.7337	108.632	00:34:02	11:38:03	SF					
	60	00:22.6446	109.059	00:34:24	11:38:26	SF					
	61	00:22.7707	108.455	00:34:47	11:38:49	SF					
	62	00:22.9910	107.416	00:35:10	11:39:12	SF					
	63	00:23.2549	106.197	00:35:33	11:39:35	SF					
	64	00:38.2855	64.505	00:36:12	11:40:13	SFP					
	65	02:13.8854	18.446	00:38:25	11:42:27	SF					
	66	00:22.7550	108.530	00:38:48	11:42:50	SF					
	67	00:22.7420	108.592	00:39:11	11:43:13	SF					
	68	00:22.8279	108.183	00:39:34	11:43:35	SF					
	69	00:22.8064	108.285	00:39:57	11:43:58	SF					
	70	00:22.9472	107.621	00:40:19	11:44:21	SF					
	71	00:22.9007	107.839	00:40:42	11:44:44	SF					
	72	00:23.2162	106.374	00:41:06	11:45:07	SF					
	73	00:23.4515	105.307	00:41:29	11:45:31	SF					
	74	00:41.2811	59.824	00:42:10	11:46:12	SFP					



USF2000 Championship May 27, 2021

Track:

Lucas Oil Raceway

Report: Lap Report

USF2000 Test Session 1 **Session:**

Lap Data for Car 23 - Denmark, Jace (R)

3 - Denma	ark, Jace (R)				
Lap	Time	Speed	Session Time	Lap TOD	TL
0	No Time	******	00:00:32	11:04:34	SF
1	00:23.7469	103.997	00:00:56	11:04:58	SF
2	00:23.2718	106.120	00:01:19	11:05:21	SF
3	00:23.0098	107.328	00:01:42	11:05:44	SF
4	00:23.0275	107.246	00:02:05	11:06:07	SF
5	00:23.3572	105.732	00:02:29	11:06:30	SF
6	00:23.4261	105.421	00:02:52	11:06:54	SF
7	00:22.8942	107.870	00:03:15	11:07:17	SF
8	00:23.3611	105.714	00:03:38	11:07:40	SF
9	00:23.0242	107.261	00:04:01	11:08:03	SF
10	00:23.9705	103.027	00:04:25	11:08:27	SF
11	00:58.5183	42.202	00:05:24	11:09:25	SFP
12	01:59.5552	20.657	00:07:23	11:11:25	SF
12	00:23.9070	103.300	00:07:47	11:11:49	SF
10	00:23.8050	103.743	00:08:11	11:12:13	SF
15	00:23.6058	104.618	00:08:35	11:12:36	SF
16	00:23.6410	104.463	00:08:58	11:12:60	SF
10	00:23.6350	104.489	00:09:22		SF
17	00:23.5307	104.489	00:09:45	11:13:24 11:13:47	SF
		104.952			SF
19	00:24.0134		00:10:09	11:14:11	SF
20	00:23.9440	103.141	00:10:33	11:14:35	
21	00:23.6824	104.280	00:10:57	11:14:59	SF
22	00:22.9842	107.448	00:11:20	11:15:22	SF
23	00:23.0908	106.952	00:11:43	11:15:45	SF
24	00:22.9459	107.627	00:12:06	11:16:08	SF
25	00:22.9579	107.571	00:12:29	11:16:31	SF
26	00:22.8621	108.022	00:12:52	11:16:54	SF
27	00:22.9877	107.431	00:13:15	11:17:17	SF
28	00:23.7135	104.143	00:13:39	11:17:40	SF
29	00:23.6677	104.345	00:14:02	11:18:04	SF
30	00:23.7392	104.030	00:14:26	11:18:28	SF
31	00:22.9360	107.674	00:14:49	11:18:51	SF
32	00:22.8428	108.113	00:15:12	11:19:13	SF
33	00:22.9596	107.563	00:15:35	11:19:36	SF
34	00:23.4507	105.310	00:15:58	11:19:60	SF
35	00:23.6543	104.404	00:16:22	11:20:24	SF
36	00:22.9076	107.807	00:16:45	11:20:46	SF
37	00:22.7653	108.481	00:17:08	11:21:09	SF
38	00:22.6983	108.801	00:17:30	11:21:32	SF
39	00:22.8084	108.276	00:17:53	11:21:55	SF
40	00:22.8026	108.303	00:18:16	11:22:17	SF
41	00:22.8549	108.056	00:18:39	11:22:40	SF
42	00:23.0328	107.221	00:19:02	11:23:03	SF
43	00:22.9405	107.652	00:19:25	11:23:26	SF
44	00:23.0362	107.205	00:19:48	11:23:49	SF
45	00:22.9384	107.662	00:20:11	11:24:12	SF



May 27, 2021



USF2000 Championship

Timing and Scoring Information provided by Indy Racing Information System - Copyright INDYCAR 2021

Track: Lucas Oil Raceway

Report: Lap Report

USF2000 Test Session 1 Session:

Lap Data for Car 23 - Denmark, Jace (R)

3 - Denma	ark, Jace (R)				
Lap	Time	Speed	Session Time	Lap TOD	TL
46	00:40.2222	61.399	00:20:51	11:24:53	SFP
47	02:08.6962	19.189	00:22:60	11:27:01	SF
48	00:22.9605	107.559	00:23:23	11:27:24	SF
49	00:22.6887	108.847	00:23:45	11:27:47	SF
50	00:22.7597	108.508	00:24:08	11:28:10	SF
51	00:22.6543	109.012	00:24:31	11:28:32	SF
52	00:22.7965	108.332	00:24:53	11:28:55	SF
53	00:23.2893	106.040	00:25:17	11:29:18	SF
54	00:22.8205	108.218	00:25:40	11:29:41	SF
55	00:22.8847	107.915	00:26:02	11:30:04	SF
56	00:22.9085	107.803	00:26:25	11:30:27	SF
57	00:23.0690	107.053	00:26:48	11:30:50	SF
58	00:23.7260	104.088	00:27:12	11:31:14	SF
59	00:23.5722	104.767	00:27:36	11:31:37	SF
60		104.707	00:27:59		SF
	00:23.0212			11:32:00	
61	00:22.9023	107.832	00:28:22	11:32:23	SF
62	00:22.8618	108.023	00:28:44	11:32:46	SF
63	00:22.9922	107.410	00:29:07	11:33:09	SF
64	00:22.9232	107.734	00:29:30	11:33:32	SF
65	00:23.3848	105.607	00:29:54	11:33:55	SF
66	00:23.0561	107.113	00:30:17	11:34:18	SF
67	00:37.6144	65.656	00:30:54	11:34:56	SFP
68	02:26.1989	16.892	00:33:21	11:37:22	SF
69	00:22.8223	108.210	00:33:43	11:37:45	SF
70	00:22.6989	108.798	00:34:06	11:38:08	SF
71	00:22.6569	109.000	00:34:29	11:38:30	SF
72	00:22.5571	109.482	00:34:51	11:38:53	SF
73	00:22.7482	108.562	00:35:14	11:39:16	SF
74	00:39.8108	62.033	00:35:54	11:39:56	SFP
75	03:08.5286	13.099	00:39:02	11:43:04	SF
76	00:22.8829	107.923	00:39:25	11:43:27	SF
77	00:22.8961	107.861	00:39:48	11:43:50	SF
78	00:22.9634	107.545	00:40:11	11:44:13	SF
79	00:22.9773	107.480	00:40:34	11:44:36	SF
80	00:23.3091	105.950	00:40:58	11:44:59	SF
81	00:23.1962	106.466	00:41:21	11:45:22	SF
82	00:22.9130	107.782	00:41:44	11:45:45	SF
83	00:23.1070	106.877	00:42:07	11:46:08	SF
84	00:23.3299	105.856	00:42:30	11:46:32	SF
85	00:23.4808	105.175	00:42:54	11:46:55	SF
86	00:24.0137	102.841	00:43:18	11:47:19	SF
87	00:23.0810	106.997	00:43:41	11:47:42	SF
88	00:23.0652	107.070	00:44:04	11:48:05	SF
89	00:22.9089	107.801	00:44:27	11:48:28	SF
		101.001	00.77.21	11.40.20	



ER TIR

May 27, 2021

USF2000 Championship

Lucas Oil Raceway

Report: Lap Report

USF2000 Test Session 1 **Session:**

Lap Data for Car 24 - Pierson, Josh

24 - Pierso	,				
Lap	Time	Speed	Session Time	Lap TOD	TL
0	No Time	******	00:00:31	11:04:33	SF
1	00:23.8481	103.555	00:00:55	11:04:57	SF
2	00:24.3286	101.510	00:01:20	11:05:21	SF
3	00:23.0601	107.094	00:01:43	11:05:44	SF
4	00:23.0202	107.280	00:02:06	11:06:07	SF
5	00:23.1008	106.905	00:02:29	11:06:30	SF
6	00:23.4005	105.536	00:02:52	11:06:54	SF
7	00:23.2157	106.376	00:03:15	11:07:17	SF
8	00:23.1952	106.470	00:03:39	11:07:40	SF
9	00:23.0786	107.008	00:04:02	11:08:03	SF
10	00:24.2739	101.739	00:04:26	11:08:28	SF
11	00:59.0484	41.823	00:05:25	11:09:27	SFP
12	01:30.3963	27.320	00:06:55	11:10:57	SF
13	00:23.4456	105.333	00:07:19	11:11:20	SF
14	00:23.7339	104.054	00:07:43	11:11:44	SF
15	00:24.2864	101.687	00:08:07	11:12:08	SF
16	00:23.6956	104.222	00:08:30	11:12:32	SF
17	00:23.6922	104.237	00:08:54	11:12:56	SF
18	00:23.3160	105.919	00:09:18	11:13:19	SF
19	00:23.1106	106.860	00:09:41	11:13:42	SF
20	00:23.1766	106.556	00:10:04	11:14:05	SF
21	00:23.1961	106.466	00:10:27	11:14:29	SF
22	00:23.2166	106.372	00:10:50	11:14:52	SF
23	00:23.0481	107.150	00:11:13	11:15:15	SF
24	00:23.7644	103.920	00:11:37	11:15:39	SF
25	00:23.4945	105.114	00:12:01	11:16:02	SF
26	00:23.4338	105.386	00:12:24	11:16:26	SF
27	00:23.3032	105.977	00:12:47	11:16:49	SF
28	00:23.1919	106.485	00:13:10	11:17:12	SF
29	00:23.8101	103.721	00:13:34	11:17:36	SF
30	00:23.8323	103.624	00:13:58	11:17:60	SF
31	00:23.7773	103.864	00:14:22	11:18:24	SF
32	00:23.6909	104.243	00:14:46	11:18:47	SF
33	00:23.0426	107.175	00:15:09	11:19:10	SF
34	00:22.9120	107.786	00:15:32	11:19:33	SF
35	00:22.9476	107.619	00:15:54	11:19:56	SF
36	00:22.9467	107.623	00:16:17	11:20:19	SF
37	00:22.9693	107.517	00:16:40	11:20:42	SF
38	00:22.7842	108.391	00:17:03	11:21:05	SF
39	00:22.9566	107.577	00:17:26	11:21:28	SF
40	00:38.0793	64.854	00:18:04	11:22:06	SFP
41	02:25.2554	17.002	00:20:29	11:24:31	SF
42	00:22.5570	109.483	00:20:52	11:24:54	SF
43	00:22.7451	108.577	00:21:15	11:25:16	SF
44	00:22.8553	108.054	00:21:38	11:25:39	SF
		108.096	00:22:00	11:26:02	SF



USF2000 Championship

May 27, 2021

Timing and Scoring Information provided by Indy Racing Information System - Copyright INDYCAR 2021



Best Lap

Track:

USF2000 Championship

Report: Lap Report

Session: USF2000 Test Session 1

Lap Data for Car 24 - Pierson, Josh

24 - Pierso	n, Josh				
Lap	Time	Speed	Session Time	Lap TOD	TL
46	00:22.8369	108.141	00:22:23	11:26:25	SF
47	00:22.8806	107.934	00:22:46	11:26:48	SF
48	00:23.2279	106.320	00:23:09	11:27:11	SF
49	00:23.3327	105.843	00:23:33	11:27:34	SF
50	00:23.3932	105.569	00:23:56	11:27:58	SF
51	00:23.5348	104.934	00:24:20	11:28:21	SF
52	00:23.7735	103.880	00:24:43	11:28:45	SF
53	00:23.2243	106.337	00:25:07	11:29:08	SF
54	00:23.2730	106.114	00:25:30	11:29:32	SF
55	00:23.1149	106.840	00:25:53	11:29:55	SF
56	00:22.9587	107.567	00:26:16	11:30:18	SF
57	00:22.9900	107.421	00:26:39	11:30:41	SF
58	00:23.1933	106.479	00:27:02	11:31:04	SF
59	00:23.2647	106.152	00:27:25	11:31:27	SF
60	00:22.8076	108.280	00:27:48	11:31:50	SF
61	00:22.8429	108.112	00:28:11	11:32:13	SF
62	00:22.8675	107.996	00:28:34	11:32:36	SF
63	00:22.8489	108.084	00:28:57	11:32:58	SF
64	00:23.2304	106.309	00:29:20	11:33:22	SF
65	00:23.0024	107.363	00:29:43	11:33:45	SF
66	00:22.8854	107.912	00:30:06	11:34:08	SF
67	00:22.7943	107.312	00:30:29	11:34:30	SF
68	00:22.9323	107.691	00:30:52	11:34:53	SF
69	00:38.2221	64.612	00:31:30	11:35:32	SFP
70	03:41.5313	11.148	00:35:11	11:39:13	SF
70	00:22.9036	107.826	00:35:34	11:39:36	SF
72	00:22.9030	107.820	00:35:57	11:39:59	SF
72	00:22.8444	107.851	00:36:20	11:40:22	SF
					SF
74 75	00:22.8373	108.139	00:36:43	11:40:45	SF
	00:23.0036	107.357	00:37:06	11:41:08	
76	00:23.2076	106.413	00:37:29	11:41:31	SF
77	00:23.0720	107.039	00:37:52	11:41:54	SF
78	00:23.0619	107.086	00:38:15	11:42:17	SF
79	00:23.0716	107.041	00:38:38	11:42:40	SF SF
80	00:22.9352	107.677	00:39:01	11:43:03	
81	00:22.9803	107.466	00:39:24	11:43:26	SF
82	00:22.9947	107.399	00:39:47	11:43:49	SF
83	00:23.0751	107.024	00:40:10	11:44:12	SF
84	00:22.9708	107.510	00:40:33	11:44:35	SF
85	00:23.5165	105.016	00:40:57	11:44:58	SF
86	00:22.9602	107.560	00:41:20	11:45:21	SF
87	00:23.1176	106.828	00:41:43	11:45:45	SF
88	00:23.3901	105.583	00:42:06	11:46:08	SF
89	00:23.5067	105.059	00:42:30	11:46:31	SF
90	00:23.4918	105.126	00:42:53	11:46:55	SF
91	00:23.6212	104.550	00:43:17	11:47:19	SF

Timing and Scoring Information provided by Indy Racing Information System - Copyright INDYCAR 2021



Event:	Event Test at Lucas Oil Raceway	
Track:	Lucas Oil Raceway	0.686 mile(s)
Report:	Lap Report	USF2000 Championship
Session:	USF2000 Test Session 1	May 27, 2021

Lap Data for Car 24 - Pierson, Josh

Lap	Time	Speed	Session Time	Lap TOD	TL	
92	00:23.1242	106.797	00:43:40	11:47:42	SF	
93	00:22.9904	107.419	00:44:03	11:48:05	SF	
94	00:22.9184	107.756	00:44:26	11:48:28	SF	
95	00:37.3346	66.148	00:45:03	11:49:05	SFP	

Event: Event Test at Lucas Oil Raceway 0.686 mile(s) Track: Lucas Oil Raceway **USF2000** Championship **Report:** Lap Report

USF2000 Test Session 1 Session:

Lap Data for Car 3 - Stamer, Evan (R)

r Car 3	- Stamer,	Evan (R)					
	Lap	Time	Speed	Session Time	Lap TOD	TL	
	0	No Time	******	00:03:21	11:07:22	SFP	
	1	00:34.5934	71.389	00:03:55	11:07:57	SF	
	2	00:25.1873	98.049	00:04:21	11:08:22	SF	
	3	02:06.9366	19.455	00:06:27	11:10:29	SFP	
	4	00:37.9914	65.004	00:07:05	11:11:07	SF	
	5	00:24.8130	99.528	00:07:30	11:11:32	SF	
	6	00:24.4727	100.912	00:07:55	11:11:56	SF	
	7	00:24.4453	101.026	00:08:19	11:12:21	SF	
	8	00:24.1074	102.442	00:08:43	11:12:45	SF	
	9	00:23.7911	103.804	00:09:07	11:13:09	SF	
	10	00:24.5464	100.609	00:09:32	11:13:33	SF	
	10	00:24.1950	102.071	00:09:56	11:13:57	SF	
	12	00:24.9360	99.038	00:10:21	11:14:22	SF	
	13	00:24.1884	102.099	00:10:21	11:14:47	SF	
	14	00:24.1013	102.468	00:11:09	11:15:11	SF	
	14	00:23.8661	102.400	00:11:33	11:15:35	SF	
						SF	
	16	00:24.1755	102.153	00:11:57	11:15:59		
	17	00:24.3327	101.493	00:12:21	11:16:23	SF	
	18	00:23.9497	103.116	00:12:45	11:16:47	SF	
	19	00:24.1320	102.337	00:13:09	11:17:11	SF	
	20	00:24.2444	101.863	00:13:34	11:17:35	SF	
	21	00:23.8797	103.418	00:13:58	11:17:59	SF	
	22	00:24.0820	102.550	00:14:22	11:18:23	SF	
	23	00:24.1819	102.126	00:14:46	11:18:48	SF	
	24	00:23.9525	103.104	00:15:10	11:19:11	SF	
	25	00:23.6887	104.252	00:15:34	11:19:35	SF	
	26	00:23.5795	104.735	00:15:57	11:19:59	SF	
	27	01:29.9797	27.446	00:17:27	11:21:29	SFP	
	28	00:32.8800	75.109	00:17:60	11:22:02	SF	
	29	00:24.0153	102.834	00:18:24	11:22:26	SF	
	30	00:23.6312	104.506	00:18:48	11:22:49	SF	
	31	00:23.5586	104.828	00:19:11	11:23:13	SF	
	32	00:23.2571	106.187	00:19:34	11:23:36	SF	
	33	00:23.4275	105.415	00:19:58	11:23:59	SF	
	34	00:23.2847	106.061	00:20:21	11:24:23	SF	
	35	00:23.3506	105.762	00:20:44	11:24:46	SF	
	36	00:23.3670	105.688	00:21:08	11:25:09	SF	
	37	00:23.2954	106.012	00:21:31	11:25:33	SF	
	38	00:23.3717	105.666	00:21:55	11:25:56	SF	
	39	00:23.3018	105.983	00:22:18	11:26:19	SF	
	40	00:23.1195	106.819	00:22:41	11:26:43	SF	
	41	00:23.1627	106.620	00:23:04	11:27:06	SF	
	42	00:23.1218	106.808	00:23:27	11:27:29	SF	
	43	02:15.3749	18.243	00:25:43	11:29:44	SFP	
	44	00:34.9286	70.704	00:26:18	11:30:19	SF	
	44 45	00:24.0876	102.526	00:26:42	11:30:43	SF	
	40	00.24.0876	102.520	00.20.42	11.30.43	SF	



Timing and Scoring Information provided by Indy Racing Information System - Copyright INDYCAR 2021



USFZ

ER TIR

Event: Event Test at Lucas Oil Raceway 0.686 mile(s) Track: Lucas Oil Raceway USF2000 **USF2000** Championship **Report:** Lap Report USF2000 Test Session 1 Session: May 27, 2021 Lap Data for Car 3 - Stamer, Evan (R) Best Lap

s - Stamer	, Evan (iv)				
Lap	Time	Speed	Session Time	Lap TOD	TL
46	00:23.5753	104.754	00:27:05	11:31:07	SF
47	00:23.2318	106.303	00:27:28	11:31:30	SF
48	00:23.2532	106.205	00:27:52	11:31:53	SF
49	00:23.3277	105.866	00:28:15	11:32:17	SF
50	00:23.1119	106.854	00:28:38	11:32:40	SF
51	00:23.2825	106.071	00:29:01	11:33:03	SF
52	00:23.3018	105.983	00:29:25	11:33:26	SF
53	08:16.1699	4.977	00:37:41	11:41:43	SFP
54	00:35.6622	69.250	00:38:17	11:42:18	SF
55	00:24.6471	100.198	00:38:41	11:42:43	SF
56	00:24.5091	100.763	00:39:06	11:43:07	SF
57	00:24.4713	100.918	00:39:30	11:43:32	SF
58	00:23.7914	103.802	00:39:54	11:43:56	SF
59	00:23.7613	103.934	00:40:18	11:44:19	SF
60	00:23.5049	105.067	00:40:41	11:44:43	SF
61	00:23.8701	103.460	00:41:05	11:45:07	SF
62	00:23.5927	104.676	00:41:29	11:45:30	SF
63	00:24.3580	101.388	00:41:53	11:45:55	SF
64	02:26.8969	16.812	00:44:20	11:48:22	SFP
65	00:35.1333	70.292	00:44:55	11:48:57	SF
66	00:24.0046	102.880	00:45:19	11:49:21	SF

'ER TIR

USF2000 Championship

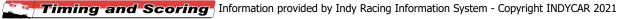
Report: Lap Report

USF2000 Test Session 1 Session:

May 27, 2021

Lap Data for Car 33 - Green, Josh

33 - Green	Josh				
Lap	Time	Speed	Session Time	Lap TOD	TL
0	No Time	******	00:00:07	11:04:09	SFP
1	00:43.9384	56.206	00:00:51	11:04:53	SF
2	00:24.6297	100.269	00:01:16	11:05:17	SF
3	00:23.1942	106.475	00:01:39	11:05:41	SF
4	00:22.8078	108.279	00:02:02	11:06:03	SF
5	00:22.5523	109.505	00:02:24	11:06:26	SF
6	00:23.6350	104.489	00:02:48	11:06:50	SF
7	00:23.2100	106.402	00:03:11	11:07:13	SF
8	00:23.2176	106.368	00:03:34	11:07:36	SF
9	00:23.2615	106.167	00:03:58	11:07:59	SF
10	00:23.2559	106.192	00:04:21	11:08:23	SF
10	03:55.9923	10.465	00:08:17	11:12:19	SFP
		82.624	00:08:47		SFP
12 13	00:29.8898	108.182	00:09:10	11:12:48	SF
	00:22.8281			11:13:11	
14	00:26.3913	93.576	00:09:36	11:13:38	SF
15	00:24.9375	99.032	00:10:01	11:14:03	SF
16	00:22.7797	108.412	00:10:24	11:14:25	SF
17	00:23.6359	104.485	00:10:47	11:14:49	SF
18	07:44.5612	5.316	00:18:32	11:22:34	SFP
19	00:36.9522	66.832	00:19:09	11:23:11	SF
20	00:22.6858	108.861	00:19:32	11:23:33	SF
21	00:22.5672	109.433	00:19:54	11:23:56	SF
22	00:22.6297	109.131	00:20:17	11:24:18	SF
23	00:22.5668	109.435	00:20:39	11:24:41	SF
24	00:22.6667	108.953	00:21:02	11:25:04	SF
25	00:22.6932	108.826	00:21:25	11:25:26	SF
26	00:22.7444	108.581	00:21:47	11:25:49	SF
27	00:22.6057	109.247	00:22:10	11:26:12	SF
28	00:22.6480	109.043	00:22:33	11:26:34	SF
29	00:22.6311	109.124	00:22:55	11:26:57	SF
30	00:22.7930	108.349	00:23:18	11:27:20	SF
31	05:20.3568	7.709	00:28:38	11:32:40	SFP
32	00:38.8985	63.488	00:29:17	11:33:19	SF
33	00:22.6966	108.809	00:29:40	11:33:42	SF
34	00:22.9037	107.825	00:30:03	11:34:05	SF
35	00:23.1734	106.570	00:30:26	11:34:28	SF
36	00:22.9698	107.515	00:30:49	11:34:51	SF
37	00:22.7877	108.374	00:31:12	11:35:14	SF
38	00:22.8079	108.278	00:31:35	11:35:36	SF
39	00:22.8477	108.090	00:31:58	11:35:59	SF
40	00:23.0369	107.202	00:32:21	11:36:22	SF
40	00:23.0759	107.021	00:32:44	11:36:45	SF
41	00:23.0739	107.021	00:33:07	11:37:08	SF
42	00:23.0787	107.008	00:33:30	11:37:08	SF
					SF
44	00:23.1651	106.609	00:33:53	11:37:55	SF SFP
45	03:10.9458	12.934	00:37:04	11:41:06	SFP





Track:

USF2000 Championship

Report: Lap Report

USF2000 Test Session 1 Session:

May 27, 2021

Lap Data for Car 33 - Green, Josh

Lap	Time	Speed	Session Time	Lap TOD	TL
46	00:34.9474	70.666	00:37:39	11:41:41	SF
47	00:22.7237	108.679	00:38:02	11:42:03	SF
48	00:22.6491	109.037	00:38:24	11:42:26	SF
49	00:22.6626	108.972	00:38:47	11:42:49	SF
50	00:22.8918	107.881	00:39:10	11:43:11	SF
51	00:22.9239	107.730	00:39:33	11:43:34	SF
52	00:23.1363	106.741	00:39:56	11:43:58	SF
53	00:22.8654	108.006	00:40:19	11:44:20	SF
54	00:23.2159	106.375	00:40:42	11:44:44	SF
55	00:23.7368	104.041	00:41:06	11:45:07	SF
56	00:23.5920	104.680	00:41:29	11:45:31	SF
57	00:23.5088	105.050	00:41:53	11:45:54	SF
58	00:23.0551	107.117	00:42:16	11:46:17	SF
59	00:23.0889	106.960	00:42:39	11:46:41	SF
60	00:23.0773	107.014	00:43:02	11:47:04	SF
61	00:23.1985	106.455	00:43:25	11:47:27	SF
62	00:23.1611	106.627	00:43:48	11:47:50	SF
63	00:22.9751	107.490	00:44:11	11:48:13	SF
64	00:22.8142	108.248	00:44:34	11:48:36	SF
65	00:22.9035	107.826	00:44:57	11:48:59	SF
66	00:23.0011	107.369	00:45:20	11:49:22	SF



USF2000 Championship

Report: Lap Report

USF2000 Test Session 1 Session:

Lap Data for Car 34 - Christie, Dylan (R)

for Car 34	l - Christi	e, Dylan (R)					Best Lap
			Omenad	Consister Times		T I	Dest Lup
	Lap	Time	Speed	Session Time	Lap TOD	TL	
	0	No Time		00:00:09	11:04:11	SFP	
	1	00:43.8301	56.345	00:00:53	11:04:54	SF	
	2	00:24.2225	101.955	00:01:17	11:05:19	SF	
	3	00:23.4519	105.305	00:01:40	11:05:42	SF	
	4	00:22.9181	107.758	00:02:03	11:06:05	SF	
	5	00:22.8012	108.310	00:02:26	11:06:28	SF	
	6	00:22.8181	108.230	00:02:49	11:06:51	SF	
	7	00:23.2383	106.273	00:03:12	11:07:14	SF	
	8	00:23.5398	104.912	00:03:36	11:07:37	SF	
	9	00:22.8857	107.910	00:03:59	11:08:00	SF	
	10	00:22.8542	108.059	00:04:21	11:08:23	SF	
	11	03:19.9639	12.350	00:07:41	11:11:43	SFP	
	12	00:32.0702	77.006	00:08:13	11:12:15	SF	
	13	00:23.6040	104.626	00:08:37	11:12:39	SF	
	14	00:23.1851	106.517	00:09:00	11:13:02	SF	
	15	00:22.9952	107.396	00:09:23	11:13:25	SF	
	16	00:23.1965	106.464	00:09:46	11:13:48	SF	
	17	00:23.5420	104.902	00:10:10	11:14:12	SF	
	18	00:23.7003	104.201	00:10:34	11:14:35	SF	
	19	00:23.9402	103.157	00:10:58	11:14:59	SF	
	20	00:23.1966	106.464	00:11:21	11:15:22	SF	
	21	00:23.1181	106.825	00:11:44	11:15:46	SF	
	22	00:23.0652	107.070	00:12:07	11:16:09	SF	
	23	07:22.8674	5.576	00:19:30	11:23:32	SFP	
	24	00:31.7653	77.745	00:20:02	11:24:03	SF	
	25	00:23.4598	105.269	00:20:25	11:24:27	SF	
	26	00:23.1835	106.524	00:20:48	11:24:50	SF	
	27	00:23.0425	107.176	00:21:11	11:25:13	SF	
	28	00:23.1306	106.768	00:21:34	11:25:36	SF	
	29	00:23.0823	106.991	00:21:58	11:25:59	SF	
	30	00:23.2417	106.257	00:22:21	11:26:22	SF	
	31	00:22.9280	107.711	00:22:44	11:26:45	SF	
	32	00:22.8661	108.003	00:23:07	11:27:08	SF	
	33	00:23.3640	105.701	00:23:30	11:27:32	SF	
	34	00:23.1453	106.700	00:23:53	11:27:55	SF	
	35	00:23.3076	105.957	00:24:16	11:28:18	SF	
	36	00:23.1476	106.689	00:24:40	11:28:41	SF	
	37	00:23.1106	106.860	00:25:03	11:29:04	SF	
	38	00:23.0053	107.349	00:25:26	11:29:27	SF	
	39	03:53.8275	107.543	00:29:19	11:33:21	SFP	
	40	00:31.6942	77.920	00:29:51	11:33:53	SF	
	40	00:23.0833	106.986	00:30:14	11:33:33	SF	
	41	00:23.0833	106.966	00:30:37	11:34:16	SF	
	42	00:23.0056	107.348	00:31:00	11:34:39	SF	
	44	00:22.9067	107.811	00:31:23	11:35:25	SF SF	
	45	00:22.9005	107.840	00:31:46	11:35:48	51	



May 27, 2021

Timing and Scoring Information provided by Indy Racing Information System - Copyright INDYCAR 2021

Report: Lap Report

USF2000 Test Session 1 **Session:**

Lap Data for Car 34 - Christie, Dylan (R)

Lap	Time	Speed	Session Time	Lap TOD	TL
46	00:22.9179	107.759	00:32:09	11:36:11	SF
47	00:23.0096	107.329	00:32:32	11:36:34	SF
48	00:23.0755	107.023	00:32:55	11:36:57	SF
49	00:23.0730	107.034	00:33:18	11:37:20	SF
50	00:22.9917	107.413	00:33:41	11:37:43	SF
51	00:22.9539	107.590	00:34:04	11:38:06	SF
52	04:19.5028	9.517	00:38:24	11:42:25	SFP
53	00:32.1565	76.799	00:38:56	11:42:57	SF
54	00:23.1419	106.716	00:39:19	11:43:21	SF
55	00:23.0581	107.103	00:39:42	11:43:44	SF
56	00:23.6229	104.543	00:40:06	11:44:07	SF
57	00:24.0877	102.525	00:40:30	11:44:31	SF
58	00:23.6756	104.310	00:40:53	11:44:55	SF
59	00:23.7405	104.025	00:41:17	11:45:19	SF
60	00:23.3736	105.658	00:41:40	11:45:42	SF
61	00:23.0307	107.231	00:42:03	11:46:05	SF
62	00:22.8924	107.879	00:42:26	11:46:28	SF
63	00:22.9933	107.405	00:42:49	11:46:51	SF
64	00:22.8783	107.945	00:43:12	11:47:14	SF
65	00:22.9447	107.633	00:43:35	11:47:37	SF
66	00:23.1486	106.685	00:43:58	11:47:60	SF
67	00:23.1287	106.776	00:44:21	11:48:23	SF
68	00:22.9832	107.452	00:44:44	11:48:46	SF



Best Lap

USF2000 Championship May 27, 2021

Track:

Event:Event Test at Lucas Oil RacewayTrack:Lucas Oil Raceway0.686 mile(s)Report:Lap ReportUSF2000 Test Session 1May 27, 2021

Lap Data for Car 4 - d'Orlando, Michael

Lap	Time	Speed	Session Time	Lap TOD	TL
0	No Time	******	00:00:05	11:04:07	SFP
1	00:43.0202	57.406	00:00:48	11:04:50	SF
2	01:38.7004	25.021	00:02:27	11:06:28	SFP
3	00:34.7992	70.967	00:03:01	11:07:03	SF
4	00:24.5541	100.578	00:03:26	11:07:28	SF
5	00:24.0111	102.852	00:03:50	11:07:52	SF
6	00:23.4971	105.102	00:04:14	11:08:15	SF
7	02:11.7946	18.738	00:06:25	11:10:27	SFP
8	00:38.0422	64.917	00:07:03	11:11:05	SF
9	00:23.3464	105.781	00:07:27	11:11:28	SF
10	00:23.8428	103.578	00:07:51	11:11:52	SF
11	00:23.7306	104.068	00:08:14	11:12:16	SF
12	00:23.9234	103.229	00:08:38	11:12:40	SF
13	00:23.4797	105.180	00:09:02	11:13:03	SF
14	00:23.4608	105.265	00:09:25	11:13:27	SF
15	00:23.3445	105.789	00:09:49	11:13:50	SF
16	00:23.5043	105.070	00:10:12	11:14:14	SF
17	00:23.4881	105.143	00:10:36	11:14:37	SF
18	00:23.3306	105.852	00:10:59	11:15:00	SF
19	00:23.8095	103.723	00:11:23	11:15:24	SF
20	00:23.6330	104.498	00:11:46	11:15:48	SF
21	00:23.5632	104.807	00:12:10	11:16:11	SF
22	03:01.4158	13.613	00:15:11	11:19:13	SFP
23	00:34.6022	71.371	00:15:46	11:19:48	SF
24	00:23.3618	105.711	00:16:09	11:20:11	SF
25	00:23.1031	106.895	00:16:32	11:20:34	SF
26	00:22.9361	107.673	00:16:55	11:20:57	SF
 27	00:23.0435	107.171	00:17:18	11:21:20	SF
28	00:23.0783	107.010	00:17:41	11:21:43	SF
29	00:24.6735	100.091	00:18:06	11:22:08	SF
30	00:23.0164	107.297	00:18:29	11:22:31	SF
31	00:22.9611	107.556	00:18:52	11:22:54	SF
32	00:22.9568	107.576	00:19:15	11:23:17	SF
33	00:23.0376	107.199	00:19:38	11:23:40	SF
34	00:22.9903	107.419	00:20:01	11:24:03	SF
35	00:23.0552	107.117	00:20:24	11:24:26	SF
36	00:22.9115	107.789	00:20:47	11:24:49	SF
37	00:22.8777	107.948	00:21:10	11:25:12	SF
38	05:25.2422	7.593	00:26:35	11:30:37	SFP
39	00:35.7566	69.067	00:27:11	11:31:13	SF
40	00:23.4523	105.303	00:27:34	11:31:36	SF
41	00:23.1412	106.719	00:27:57	11:31:59	SF
42	00:23.1250	106.794	00:28:21	11:32:22	SF
43	00:23.0507	107.138	00:28:44	11:32:45	SF
44	00:23.0514	107.134	00:29:07	11:33:08	SF
45	00:23.0710	107.043	00:29:30	11:33:31	SF

Timing and Scoring Information provided by Indy Racing Information System - Copyright INDYCAR 2021

ERTIR

Event: Event Test at Lucas Oil Raceway 0.686 mile(s) Track: Lucas Oil Raceway USF2000 **USF2000** Championship **Report:** Lap Report USF2000 Test Session 1 **Session:** May 27, 2021

Lap Data for Car 4 - d'Orlando, Michael

Lap	o Time	Speed	Session Tim	e Lap TOD	TL
46	00:25.5480	96.665	00:29:55	11:33:57	SF
47	00:23.6771	104.303	00:30:19	11:34:21	SF
48	04:17.0032	9.609	00:34:36	11:38:38	SFP
49	00:33.3385	74.077	00:35:09	11:39:11	SF
50	00:23.0570	107.108	00:35:32	11:39:34	SF
51	00:23.0696	107.050	00:35:55	11:39:57	SF
52	00:23.0498	107.142	00:36:18	11:40:20	SF
53	00:23.4029	105.525	00:36:42	11:40:44	SF
54	00:23.6604	104.377	00:37:06	11:41:07	SF
55	00:23.1871	106.507	00:37:29	11:41:30	SF
56	00:23.0212	107.275	00:37:52	11:41:53	SF
57	00:23.0816	106.994	00:38:15	11:42:16	SF
58	00:22.9629	107.547	00:38:38	11:42:39	SF
59	00:22.9828	107.454	00:39:01	11:43:02	SF
60	00:23.0724	107.037	00:39:24	11:43:26	SF
61	00:22.9551	107.584	00:39:47	11:43:48	SF
62	00:23.0008	107.370	00:40:10	11:44:11	SF
63	02:02.2597	20.200	00:42:12	11:46:14	SFP
64	00:31.3006	78.899	00:42:43	11:46:45	SF
65	00:22.8802	107.936	00:43:06	11:47:08	SF
66	00:22.7890	108.368	00:43:29	11:47:31	SF
67	00:22.7922	108.353	00:43:52	11:47:53	SF
68	00:22.8016	108.308	00:44:15	11:48:16	SF
69	00:22.9689	107.519	00:44:38	11:48:39	SF
70	00:22.9664	107.531	00:45:01	11:49:02	SF
70	No Time	******	00:45:24	11:49:25	SF

'ER TIR

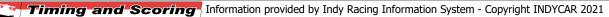
USF2000 Championship

Report: Lap Report

USF2000 Test Session 1 Session:

Lap Data for Car 42 - Myers, Michael

for Car 42 - I	Myers,	Michael					Best Lap
L	_ap	Time	Speed	Session Time	Lap TOD	TL	
	0	No Time	******	00:02:11	11:06:13	SFP	
	1	00:36.8877	66.949	00:02:48	11:06:50	SF	
	2	00:26.6350	92.720	00:03:14	11:07:16	SF	
	3	00:24.7506	99.779	00:03:39	11:07:41	SF	
	4	00:23.9418	103.150	00:04:03	11:08:05	SF	
	5	00:26.8086	92.120	00:04:30	11:08:32	SF	
	6	02:51.6045	14.391	00:07:22	11:11:23	SFP	
	7	00:33.6901	73.303	00:07:55	11:11:57	SF	
	8	00:25.3840	97.290	00:08:21	11:12:22	SF	
	9	00:23.9844	102.967	00:08:45	11:12:46	SF	
	10	00:23.9159	103.262	00:09:09	11:13:10	SF	
	11	00:24.2372	101.893	00:09:33	11:13:34	SF	
	12	00:25.1843	98.061	00:09:58	11:13:60	SF	
	13	00:24.3767	101.310	00:10:22	11:14:24	SF	
	14	00:24.2421	101.872	00:10:47	11:14:48	SF	
	15	00:24.0498	102.687	00:11:11	11:15:12	SF	
	16	00:24.0308	102.768	00:11:35	11:15:36	SF	
	17	00:23.8280	103.643	00:11:59	11:16:00	SF	
	18	00:23.8168	103.692	00:12:22	11:16:24	SF	
	19	00:23.7308	104.067	00:12:46	11:16:48	SF	
	20	00:23.9958	102.918	00:13:10	11:17:12	SF	
	21	00:24.0466	102.701	00:13:34	11:17:36	SF	
	22	00:24.4796	100.884	00:13:59	11:18:00	SF	
	23	00:23.9961	102.917	00:14:23	11:18:24	SF	
	24	00:23.9548	103.094	00:14:47	11:18:48	SF	
	25	00:23.8280	103.643	00:15:10	11:19:12	SF	
	26	00:23.8645	103.484	00:15:34	11:19:36	SF	
	27	00:24.0362	102.745	00:15:58	11:19:60	SF	
	28	00:24.2690	101.759	00:16:23	11:20:24	SF	
	29	07:08.3352	5.766	00:23:31	11:27:33	SFP	
	30	00:32.8954	75.074	00:24:04	11:28:05	SF	
	31	00:25.0592	98.551	00:24:29	11:28:30	SF	
	32	00:24.2994	101.632	00:24:53	11:28:55	SF	
	33	00:24.3384	101.469	00:25:17	11:29:19	SF	
	34	00:23.3992	105.542	00:25:41	11:29:43	SF	
	35	00:23.5300	104.955	00:26:04	11:30:06	SF	
	36	00:23.5734	104.762	00:26:28	11:30:30	SF	
	37	00:24.7694	99.704	00:26:53	11:30:54	SF	
	38	00:23.8005	103.763	00:27:17	11:31:18	SF	
	39	00:23.5693	104.780	00:27:40	11:31:42	SF	
	40	00:23.9191	103.248	00:28:04	11:32:06	SF	
	41	00:23.5150	105.022	00:28:28	11:32:29	SF	
	42	00:23.3482	105.773	00:28:51	11:32:53	SF	
	43	00:23.6818	104.283	00:29:15	11:33:16	SF	
	44	00:24.1583	102.226	00:29:39	11:33:40	SF	
	45	00:23.7497	103.984	00:30:02	11:34:04	SF	
		00.20.1401	100.004	00.00.02	11.01.01		





Event: Event Test at Lucas Oil Raceway 0.686 mile(s) Track: Lucas Oil Raceway USFZDDL **USF2000** Championship **Report:** Lap Report USF2000 Test Session 1 **Session:** May 27, 2021

Lap Data for Car 42 - Myers, Michael

Lap	Time	Speed	Session Time	Lap TOD	TL
46	00:23.7880	103.817	00:30:26	11:34:28	SF
47	00:24.0694	102.603	00:30:50	11:34:52	SF
48	06:20.6109	6.489	00:37:11	11:41:13	SFP
49	00:33.5100	73.697	00:37:44	11:41:46	SF
50	00:24.6329	100.256	00:38:09	11:42:11	SF
51	00:24.1570	102.231	00:38:33	11:42:35	SF
52	00:23.9332	103.187	00:38:57	11:42:59	SF
53	00:23.5588	104.827	00:39:21	11:43:22	SF
54	00:24.2806	101.711	00:39:45	11:43:47	SF
55	00:24.0125	102.846	00:40:09	11:44:11	SF
56	00:23.9604	103.070	00:40:33	11:44:35	SF
57	00:24.6234	100.295	00:40:58	11:44:59	SF
58	00:23.9025	103.320	00:41:22	11:45:23	SF
59	00:23.7240	104.097	00:41:45	11:45:47	SF
60	00:23.7853	103.829	00:42:09	11:46:11	SF
61	00:23.6196	104.557	00:42:33	11:46:34	SF
62	00:23.5310	104.951	00:42:56	11:46:58	SF
63	00:23.5479	104.876	00:43:20	11:47:21	SF
64	00:24.1715	102.170	00:43:44	11:47:46	SF
65	00:24.0824	102.548	00:44:08	11:48:10	SF
66	00:23.5220	104.991	00:44:32	11:48:33	SF
67	00:23.9099	103.288	00:44:55	11:48:57	SF

ERTIR

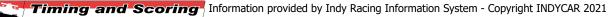
USF2000 Championship

Report: Lap Report

USF2000 Test Session 1 Session:

Lap Data for Car 44 - Brooks, Christian

4 - Brooks	s, Christian				
Lap	Time	Speed	Session Time	Lap TOD	TL
0	No Time	******	00:00:04	11:04:06	SFP
1	00:41.3750	59.688	00:00:46	11:04:47	SF
2	00:25.2253	97.902	00:01:11	11:05:13	SF
3	00:24.3281	101.512	00:01:35	11:05:37	SF
4	00:23.5751	104.755	00:01:59	11:06:01	SF
5	00:24.1308	102.342	00:02:23	11:06:25	SF
6	00:24.4635	100.950	00:02:48	11:06:49	SF
7	00:23.3389	105.815	00:03:11	11:07:13	SF
8	00:23.1726	106.574	00:03:34	11:07:36	SF
9	00:23.1168	106.831	00:03:57	11:07:59	SF
10	00:23.5188	105.005	00:04:21	11:08:22	SF
11	03:09.6159	13.024	00:07:30	11:11:32	SFP
12	00:32.4942	76.001	00:08:03	11:12:04	SF
12	00:23.5622	104.812	00:08:26	11:12:28	SF
13	00:23.2585	104.812	00:08:50	11:12:51	SF
14	00:23.2585	106.830	00:09:13	11:12:51	SF
16	00:23.0874	106.967	00:09:36	11:13:37	SF
17	03:36.2449	11.420	00:13:12	11:17:14	SFP
18	00:31.5509	78.274	00:13:44	11:17:45	SF
19	00:23.0727	107.036	00:14:07	11:18:08	SF
20	00:23.0942	106.936	00:14:30	11:18:31	SF
21	03:36.9300	11.384	00:18:07	11:22:08	SFP
22	00:31.3087	78.879	00:18:38	11:22:40	SF
23	00:23.0265	107.250	00:19:01	11:23:03	SF
24	00:22.8710	107.980	00:19:24	11:23:26	SF
25	00:22.8216	108.213	00:19:47	11:23:48	SF
26	00:22.8196	108.223	00:20:10	11:24:11	SF
27	00:23.1367	106.740	00:20:33	11:24:34	SF
28	03:26.9525	11.933	00:23:60	11:28:01	SFP
29	00:35.0756	70.408	00:24:35	11:28:36	SF
30	00:24.6514	100.181	00:24:59	11:29:01	SF
31	00:22.9684	107.522	00:25:22	11:29:24	SF
32	00:22.9446	107.633	00:25:45	11:29:47	SF
33	00:22.8770	107.951	00:26:08	11:30:10	SF
34	00:22.8409	108.122	00:26:31	11:30:33	SF
35	00:22.9173	107.761	00:26:54	11:30:56	SF
36	03:44.5807	10.996	00:30:39	11:34:40	SFP
37	00:34.4584	71.669	00:31:13	11:35:15	SF
38	00:22.9199	107.749	00:31:36	11:35:38	SF
39	00:22.7485	108.561	00:31:59	11:36:00	SF
40	00:22.8002	108.315	00:32:21	11:36:23	SF
41	00:22.9069	107.810	00:32:44	11:36:46	SF
42	03:03.6837	13.445	00:35:48	11:39:50	SFP
43	00:34.9589	70.643	00:36:23	11:40:25	SF
44	00:22.8980	107.852	00:36:46	11:40:48	SF
45	00:22.7253	108.672	00:37:09	11:41:10	SF





Event:	Event Test at Lucas Oil Raceway		
Track:	Lucas Oil Raceway	0.686 mile(s)	
Report:	Lap Report	USF2000 Championship	CHAMPIONSHIP
Session:	USF2000 Test Session 1	May 27, 2021	
Len Dete for	Car 44 Drooks Christian		Deetlen
Lap Data for	Car 44 - Brooks, Christian		Best Lap

Lap	Time	Speed	Session Time	Lap TOD	TL
46	00:22.7707	108.455	00:37:31	11:41:33	SF
47	00:26.6434	92.691	00:37:58	11:41:60	SF
48	00:23.0269	107.248	00:38:21	11:42:23	SF
49	00:22.6343	109.109	00:38:44	11:42:45	SF
50	00:22.6514	109.026	00:39:06	11:43:08	SF
51	00:23.4695	105.226	00:39:30	11:43:31	SF
52	00:22.8540	108.060	00:39:53	11:43:54	SF
53	00:22.6402	109.080	00:40:15	11:44:17	SF
54	00:23.0948	106.933	00:40:38	11:44:40	SF
55	01:02.1013	39.767	00:41:41	11:45:42	SFP
56	00:31.2119	79.124	00:42:12	11:46:13	SF
57	00:22.6706	108.934	00:42:34	11:46:36	SF
58	00:22.6531	109.018	00:42:57	11:46:59	SF
59	00:22.8785	107.944	00:43:20	11:47:22	SF
60	00:23.0957	106.929	00:43:43	11:47:45	SF
61	00:22.9854	107.442	00:44:06	11:48:08	SF
62	00:23.1494	106.681	00:44:29	11:48:31	SF

USF2000 Championship

Report: Lap Report

USF2000 Test Session 1 Session:

Lap Data for Car 5 - Kohlbecker, Spike (R)

ta for Ca	r 5 - Kohlbec	ker, Spike (R))				Best Lap
	Lap	Time	Speed	Session Time	Lap TOD	TL	
	0	No Time	******	00:00:06	11:04:07	SFP	
	1	00:45.2988	54.518	00:00:51	11:04:53	SF	
	2	02:05.3230	19.706	00:02:56	11:06:58	SFP	
	3	00:33.0353	74.756	00:03:29	11:07:31	SF	
	4	00:24.4788	100.887	00:03:54	11:07:55	SF	
	5	00:23.3648	105.697	00:04:17	11:08:19	SF	
	6	02:08.8558	19.166	00:06:26	11:10:28	SFP	
	7	00:37.8215	65.296	00:07:04	11:11:05	SF	
	8	00:23.3706	105.671	00:07:27	11:11:29	SF	
	9	00:23.6462	104.440	00:07:51	11:11:53	SF	
	10	00:23.9693	103.032	00:08:15	11:12:16	SF	
	11	00:23.8148	103.700	00:08:39	11:12:40	SF	
	12	00:23.6916	104.239	00:09:02	11:13:04	SF	
	13	00:23.3578	105.729	00:09:26	11:13:27	SF	
	14	00:23.4186	105.455	00:09:49	11:13:51	SF	
	15	00:23.3172	105.913	00:10:12	11:14:14	SF	
	16	00:23.4720	105.215	00:10:36	11:14:38	SF	
	17	00:25.0560	98.563	00:11:01	11:15:03	SF	
	18	00:23.4112	105.488	00:11:24	11:15:26	SF	
	19	00:23.3329	105.842	00:11:48	11:15:49	SF	
	20	00:23.3485	105.771	00:12:11	11:16:13	SF	
	21	00:23.7396	104.029	00:12:35	11:16:36	SF	
	22	02:40.9297	15.346	00:15:16	11:19:17	SFP	
	23	00:32.7023	75.518	00:15:48	11:19:50	SF	
	24	00:23.0090	107.332	00:16:11	11:20:13	SF	
	25	00:22.8814	107.930	00:16:34	11:20:36	SF	
	26	00:23.2604	106.172	00:16:58	11:20:59	SF	
	27	00:22.9550	107.584	00:17:21	11:21:22	SF	
	28	00:22.8882	107.898	00:17:43	11:21:45	SF	
	29	00:23.0748	107.026	00:18:06	11:22:08	SF	
	30	00:23.2432	106.250	00:18:30	11:22:31	SF	
	31	00:22.9808	107.464	00:18:53	11:22:54	SF	
	32	00:22.9472	107.621	00:19:16	11:23:17	SF	
	33	00:22.9277	107.713	00:19:39	11:23:40	SF	
	34	00:22.9892	107.424	00:20:02	11:24:03	SF	
	35	00:23.0955	106.930	00:20:25	11:24:26	SF	
	36	02:02.5866	20.146	00:22:27	11:26:29	SFP	
	37	00:33.0004	74.835	00:23:00	11:27:02	SF	
	38	00:25.3421	97.450	00:23:26	11:27:27	SF	
	39	00:23.7095	104.161	00:23:49	11:27:51	SF	
	40	00:22.8310	108.169	00:24:12	11:28:14	SF	
	41	00:22.6608	108.981	00:24:35	11:28:36	SF	
	42	00:22.8045	108.294	00:24:58	11:28:59	SF	
	43	00:22.7443	108.581	00:25:20	11:29:22	SF	
	44	00:22.7423	108.591	00:25:43	11:29:45	SF	
	45	04:59.7162	8.240	00:30:43	11:34:44	SFP	
		01.00.1102	0.240	00.00.40	11.04.44		





Event: Event Test at Lucas Oil Raceway Track: Lucas Oil Raceway **USF2000** Championship **Report:** Lap Report

USF2000 Test Session 1 **Session:**

Lap Data for Car 5 - Kohlbecker, Spike (R)

Lap	Time	Speed	Session Time	Lap TOD	TL				
46	00:34.0804	72.464	00:31:17	11:35:19	SF				
47	00:22.9462	107.626	00:31:40	11:35:41	SF				
48	00:22.7433	108.586	00:32:03	11:36:04	SF				
49	00:22.7653	108.481	00:32:25	11:36:27	SF				
50	00:22.7083	108.753	00:32:48	11:36:50	SF				
51	00:22.6980	108.803	00:33:11	11:37:12	SF				
52	00:22.6899	108.841	00:33:33	11:37:35	SF				
53	00:22.8957	107.863	00:33:56	11:37:58	SF				
54	00:22.9241	107.729	00:34:19	11:38:21	SF				
55	03:53.3097	10.585	00:38:13	11:42:14	SFP				
56	00:33.9811	72.676	00:38:47	11:42:48	SF				
57	00:22.9280	107.711	00:39:09	11:43:11	SF				
58	00:22.8306	108.171	00:39:32	11:43:34	SF				
59	00:22.7375	108.614	00:39:55	11:43:57	SF				
60	00:23.0714	107.042	00:40:18	11:44:20	SF				
61	00:23.1431	106.710	00:40:41	11:44:43	SF				
62	00:23.0011	107.369	00:41:04	11:45:06	SF				
63	00:22.9555	107.582	00:41:27	11:45:29	SF				
64	00:22.8998	107.844	00:41:50	11:45:52	SF				
65	00:23.0067	107.343	00:42:13	11:46:15	SF				
66	00:22.7332	108.634	00:42:36	11:46:38	SF				
67	00:22.7365	108.618	00:42:59	11:47:00	SF				
68	00:22.6856	108.862	00:43:21	11:47:23	SF				
69	00:22.9164	107.766	00:43:44	11:47:46	SF				
70	00:23.1518	106.670	00:44:07	11:48:09	SF				
71	00:22.8895	107.892	00:44:30	11:48:32	SF				
72	00:23.0082	107.336	00:44:53	11:48:55	SF				



Best Lap

Event:Event Test at Lucas Oil RacewayTrack:Lucas Oil Raceway0.686 mile(s)Report:Lap ReportUSF2000 ChampionshipSession:USF2000 Test Session 1May 27, 2021

Lap Data for Car 6 - Garg, Bijoy

Lap	Time	Speed	Session Time	Lap TOD	TL
0	No Time	******	00:00:14	11:04:16	SFP
1	00:44.2720	55.782	00:00:59	11:05:00	SF
2	00:25.7207	96.016	00:01:24	11:05:26	SF
3	02:02.9346	20.089	00:03:27	11:07:29	SFP
4	00:34.0342	72.562	00:04:01	11:08:03	SF
5	00:26.5833	92.900	00:04:28	11:08:30	SF
6	02:11.6927	18.753	00:06:40	11:10:41	SFP
7	00:32.0937	76.950	00:07:12	11:11:13	SF
8	00:23.7339	104.054	00:07:36	11:11:37	SF
9	00:24.8238	99.485	00:08:00	11:12:02	SF

Event:Event Test at Lucas Oil RacewayTrack:Lucas Oil Raceway0.686 mile(s)Report:Lap ReportUSF2000 ChampionshipSession:USF2000 Test Session 1May 27, 2021

Lap Data for Car 63 - Burke, Trey (R)

Lap	Time	Speed	Session Time	Lap TOD	TL
0	No Time	******	00:00:13	11:04:15	SFP
1	00:43.1004	57.299	00:00:56	11:04:58	SF
2	00:24.4408	101.044	00:01:21	11:05:23	SF
3	00:23.9155	103.264	00:01:45	11:05:46	SF
4	00:23.4076	105.504	00:02:08	11:06:10	SF
5	00:23.0659	107.067	00:02:31	11:06:33	SF
6	00:23.0100	107.327	00:02:54	11:06:56	SF
7	00:22.9774	107.480	00:03:17	11:07:19	SF
8	00:23.0803	107.000	00:03:40	11:07:42	SF
9	00:23.3224	105.890	00:04:04	11:08:05	SF
10	00:28.5868	86.390	00:04:32	11:08:34	SF

Event: Event Test at Lucas Oil Raceway 0.686 mile(s) Track: Lucas Oil Raceway **USF2000** Championship **Report:** Lap Report USF2000 Test Session 1 May 27, 2021 Session:

Lap Data for Car 8 - Lee, Jackson (R)

ta for Car	8 - Lee, Jac	ckson (R)					Best Lap
	Lap	Time	Speed	Session Time	Lap TOD	TL	
	0	No Time	******	00:00:17	11:04:19	SFP	
	1	00:45.0643	54.802	00:01:02	11:05:04	SF	
	2	00:28.1711	87.664	00:01:30	11:05:32	SF	
	3	00:27.0434	91.320	00:01:57	11:05:59	SF	
	4	00:26.3232	93.818	00:02:24	11:06:25	SF	
	5	04:15.3678	9.671	00:06:39	11:10:41	SFP	
	6	00:34.0622	72.503	00:07:13	11:11:15	SF	
	7	00:25.9057	95.330	00:07:39	11:11:41	SF	
	8	00:25.7974	95.731	00:08:05	11:12:06	SF	
	9	00:25.5769	96.556	00:08:30	11:12:32	SF	
	10	00:25.6415	96.313	00:08:56	11:12:58	SF	
	11	00:24.5282	100.684	00:09:21	11:13:22	SF	
	12	00:24.4187	101.136	00:09:45	11:13:47	SF	
	13	00:24.1337	102.330	00:10:09	11:14:11	SF	
	14	00:24.2997	101.631	00:10:33	11:14:35	SF	
	15	00:24.8823	99.251	00:10:58	11:14:60	SF	
	16	00:23.9170	103.257	00:11:22	11:15:24	SF	
	17	00:23.7932	103.794	00:11:46	11:15:48	SF	
	18	00:23.7735	103.880	00:12:10	11:16:11	SF	
	19	00:23.8392	103.594	00:12:34	11:16:35	SF	
	20	00:23.6752	104.312	00:12:57	11:16:59	SF	
	21	00:24.0520	102.678	00:13:21	11:17:23	SF	
	22	00:24.5873	100.442	00:13:46	11:17:48	SF	
	23	00:25.5546	96.640	00:14:11	11:18:13	SF	
	24	07:07.5608	5.776	00:21:19	11:25:21	SFP	
	25	00:37.3914	66.047	00:21:56	11:25:58	SF	
	26	00:24.7897	99.622	00:22:21	11:26:23	SF	
	27	00:24.1541	102.244	00:22:45	11:26:47	SF	
	28	00:23.8712	103.455	00:23:09	11:27:11	SF	
	29	00:23.9404	103.156	00:23:33	11:27:35	SF	
	30	00:23.5915	104.682	00:23:57	11:27:58	SF	
	31	00:23.4357	105.378	00:24:20	11:28:22	SF	
	32	00:23.7896	103.810	00:24:44	11:28:46	SF	
	33	00:23.7127	104.147	00:25:08	11:29:09	SF	
	34	00:23.7226	104.103	00:25:31	11:29:33	SF	
	35	00:23.7424	104.016	00:25:55	11:29:57	SF	
	36	00:23.9067	103.302	00:26:19	11:30:21	SF	
	37	00:23.7330	104.058	00:26:43	11:30:44	SF	
	38	00:23.8177	103.688	00:27:07	11:31:08	SF	
	39	00:23.7619	103.931	00:27:30	11:31:32	SF	
	40	00:23.7801	103.852	00:27:54	11:31:56	SF	
	41	00:23.5033	105.075	00:28:18	11:32:19	SF	
	42	00:23.4608	105.265	00:28:41	11:32:43	SF	
	43	00:23.4166	105.464	00:29:05	11:33:06	SF	
	44	00:23.5538	104.849	00:29:28	11:33:30	SF	
	45	00:23.6078	104.609	00:29:52	11:33:53	SF	



Timing and Scoring Information provided by Indy Racing Information System - Copyright INDYCAR 2021

ER TIR

USFZDDL

Event:Event Test at Lucas Oil RacewayTrack:Lucas Oil Raceway0.686 mile(s)Report:Lap ReportUSF2000 ChampionshipSession:USF2000 Test Session 1May 27, 2021

Lap Data for Car	8 - Lee, Jac	ckson (R)					Best Lap
	Lap	Time	Speed	Session Time	Lap TOD	TL	
	46	00:23.4422	105.348	00:30:15	11:34:17	SF	
	47	00:23.5069	105.059	00:30:39	11:34:40	SF	
	48	00:23.4779	105.188	00:31:02	11:35:04	SF	
	49	00:23.5673	104.789	00:31:26	11:35:27	SF	
	50	00:23.4890	105.139	00:31:49	11:35:51	SF	
	51	00:23.4462	105.331	00:32:13	11:36:14	SF	
	52	00:23.4267	105.418	00:32:36	11:36:38	SF	
	53	00:23.6490	104.427	00:32:60	11:37:01	SF	
	54	04:31.4729	9.097	00:37:31	11:41:33	SFP	
	55	00:34.5007	71.581	00:38:06	11:42:07	SF	
	56	00:24.0214	102.808	00:38:30	11:42:31	SF	
	57	00:23.5603	104.820	00:38:53	11:42:55	SF	
	58	00:23.5992	104.648	00:39:17	11:43:18	SF	
	59	00:24.2766	101.728	00:39:41	11:43:43	SF	
	60	00:24.1103	102.429	00:40:05	11:44:07	SF	
	61	00:24.4681	100.931	00:40:30	11:44:31	SF	
	62	00:24.2292	101.927	00:40:54	11:44:56	SF	
	63	00:24.8510	99.376	00:41:19	11:45:20	SF	
	64	00:23.7003	104.201	00:41:42	11:45:44	SF	
	65	00:23.5854	104.709	00:42:06	11:46:08	SF	
	66	00:23.4323	105.393	00:42:30	11:46:31	SF	
	67	00:23.6882	104.254	00:42:53	11:46:55	SF	
	68	00:25.1373	98.244	00:43:18	11:47:20	SF	
	69	00:24.0062	102.873	00:43:42	11:47:44	SF	
	70	00:23.4010	105.534	00:44:06	11:48:07	SF	
	71	00:23.7516	103.976	00:44:29	11:48:31	SF	
	72	00:23.4343	105.384	00:44:53	11:48:55	SF	
	73	00:24.3532	101.408	00:45:17	11:49:19	SF	

USF2000 Championship

Report: Lap Report

USF2000 Test Session 1 Session:

Lap Data for Car 9 - Vodanovich, Peter (R)

ta for Car	9 - Vodano	vich, Peter (R))				Best Lap
	Lap	Time	Speed	Session Time	Lap TOD	TL	
	0	No Time	******	00:00:21	11:04:22	SFP	
	1	00:46.1727	53.486	00:01:07	11:05:09	SF	
	2	00:28.9414	85.331	00:01:36	11:05:38	SF	
	3	00:40.3933	61.139	00:02:16	11:06:18	SFP	
	4	00:38.2475	64.569	00:02:55	11:06:56	SF	
	5	03:47.0996	10.875	00:06:42	11:10:43	SFP	
	6	00:37.4509	65.942	00:07:19	11:11:21	SF	
	7	00:27.8394	88.709	00:07:47	11:11:49	SF	
	8	00:27.0219	91.393	00:08:14	11:12:16	SF	
	9	00:26.2097	94.225	00:08:40	11:12:42	SF	
	10	00:26.1076	94.593	00:09:06	11:13:08	SF	
	11	00:26.0615	94.760	00:09:32	11:13:34	SF	
	12	00:25.6052	96.449	00:09:58	11:13:60	SF	
	13	00:25.3549	97.401	00:10:23	11:14:25	SF	
	14	00:25.1128	98.340	00:10:48	11:14:50	SF	
	15	00:24.3609	101.376	00:11:13	11:15:14	SF	
	16	00:24.3518	101.413	00:11:37	11:15:39	SF	
	17	00:24.7539	99.766	00:12:02	11:16:04	SF	
	18	00:24.0471	102.698	00:12:26	11:16:28	SF	
	19	00:24.2234	101.951	00:12:50	11:16:52	SF	
	20	00:24.1011	102.468	00:13:14	11:17:16	SF	
	21	00:23.8130	103.708	00:13:38	11:17:40	SF	
	22	00:23.8926	103.363	00:14:02	11:18:04	SF	
	23	00:25.1652	98.136	00:14:27	11:18:29	SF	
	24	00:23.9632	103.058	00:14:51	11:18:53	SF	
	25	00:23.7298	104.072	00:15:15	11:19:16	SF	
	26	00:23.7586	103.946	00:15:39	11:19:40	SF	
	27	00:23.7022	104.193	00:16:02	11:20:04	SF	
	28	00:23.6970	104.216	00:16:26	11:20:28	SF	
	29	00:24.1212	102.383	00:16:50	11:20:52	SF	
	30	00:24.6561	100.162	00:17:15	11:21:16	SF	
	31	00:24.0361	102.745	00:17:39	11:21:40	SF	
	32	00:23.7886	103.814	00:18:03	11:22:04	SF	
	33	00:23.5377	104.921	00:18:26	11:22:28	SF	
	34	00:23.3859	105.602	00:18:50	11:22:51	SF	
	35	06:20.5633	6.489	00:25:10	11:29:12	SFP	
	36	00:35.8293	68.927	00:25:46	11:29:48	SF	
	37	00:25.6406	96.316	00:26:12	11:30:13	SF	
	38	00:24.3058	101.605	00:26:36	11:30:37	SF	
	39	00:23.4489	105.318	00:26:59	11:31:01	SF	
	40	00:23.6776	104.301	00:27:23	11:31:25	SF	
	41	00:23.4607	105.265	00:27:46	11:31:48	SF	
	42	00:23.2797	106.084	00:28:10	11:32:11	SF	
	43	00:23.4154	105.469	00:28:33	11:32:35	SF	
	44	00:23.3426	105.798	00:28:56	11:32:58	SF	
	45	00:23.7139	104.141	00:29:20	11:33:22	SF	



ERTIR

May 27, 2021

Timing and Scoring Information provided by Indy Racing Information System - Copyright INDYCAR 2021

Event: Event Test at Lucas Oil Raceway 0.686 mile(s) Track: Lucas Oil Raceway USFZDDL **USF2000** Championship **Report:** Lap Report USF2000 Test Session 1 Session: May 27, 2021

Lap Data for Car 9 - Vodanovich, Peter (R)

Lap	Time	Speed	Session Time	Lap TOD	TL					
46	00:24.6923	100.015	00:29:45	11:33:47	SF					
47	00:24.1247	102.368	00:30:09	11:34:11	SF					
48	00:23.7138	104.142	00:30:33	11:34:34	SF					
49	00:23.4386	105.365	00:30:56	11:34:58	SF					
50	00:23.4736	105.208	00:31:20	11:35:21	SF					
51	00:23.5849	104.711	00:31:43	11:35:45	SF					
52	00:23.4903	105.133	00:32:07	11:36:08	SF					
53	07:57.1366	5.176	00:40:04	11:44:05	SFP					
54	00:34.5295	71.521	00:40:38	11:44:40	SF					
55	00:25.7285	95.987	00:41:04	11:45:06	SF					
56	00:23.9717	103.021	00:41:28	11:45:30	SF					
57	00:23.4413	105.353	00:41:52	11:45:53	SF					
58	00:23.3495	105.767	00:42:15	11:46:17	SF					
59	00:23.2808	106.079	00:42:38	11:46:40	SF					
60	00:23.2598	106.175	00:43:01	11:47:03	SF					
61	00:23.3367	105.825	00:43:25	11:47:26	SF					
62	00:23.9974	102.911	00:43:49	11:47:50	SF					
63	00:23.6090	104.604	00:44:12	11:48:14	SF					
64	00:23.6089	104.605	00:44:36	11:48:38	SF					
65	00:23.3473	105.777	00:44:59	11:49:01	SF					
66	00:23.3488	105.770	00:45:23	11:49:24	SF					

ERTIR

USF2000 Championship

Report: Lap Report

USF2000 Test Session 1 Session:

Lap Data for Car 91 - Frazer, Billy (R)

1 - Frazer	, Billy (R)				
Lap	Time	Speed	Session Time	Lap TOD	TL
0	No Time	******	00:00:03	11:04:05	SFP
1	00:38.1146	64.794	00:00:41	11:04:43	SF
2	00:26.3514	93.718	00:01:08	11:05:09	SF
3	00:25.3717	97.337	00:01:33	11:05:35	SF
4	00:24.8444	99.403	00:01:58	11:05:60	SF
5	00:25.0140	98.729	00:02:23	11:06:25	SF
6	00:24.9176	99.111	00:02:48	11:06:49	SF
7	00:24.1319	102.338	00:03:12	11:07:14	SF
8	00:23.8429	103.578	00:03:36	11:07:37	SF
9	00:23.9627	103.060	00:03:60	11:08:01	SF
10	00:24.6437	100.212	00:04:24	11:08:26	SF
10	01:01.0636	40.443	00:05:25	11:09:27	SFP
12	01:00.1802	41.037	00:06:26	11:10:27	SFP
12	00:41.5136	59.489	00:07:07	11:11:09	SF
13	00:24.4544	100.988	00:07:32	11:11:33	SF
14	00:24.1676	102.186	00:07:56	11:11:57	SF
		102.186		11:12:22	SF
16	00:24.1260		00:08:20		
17	00:24.0738	102.585	00:08:44	11:12:46	SF
18	00:23.9268	103.215	00:09:08	11:13:10	SF
19	00:24.1660	102.193	00:09:32	11:13:34	SF
20	00:23.9812	102.981	00:09:56	11:13:58	SF
21	00:24.2452	101.859	00:10:20	11:14:22	SF
22	00:23.6632	104.365	00:10:44	11:14:46	SF
23	00:23.7308	104.067	00:11:08	11:15:09	SF
24	00:24.0776	102.568	00:11:32	11:15:33	SF
25	00:23.7581	103.948	00:11:56	11:15:57	SF
26	00:23.5884	104.696	00:12:19	11:16:21	SF
27	00:23.5828	104.720	00:12:43	11:16:44	SF
28	00:23.5291	104.959	00:13:06	11:17:08	SF
29	00:23.4346	105.383	00:13:30	11:17:31	SF
30	00:23.3346	105.834	00:13:53	11:17:55	SF
31	00:23.5135	105.029	00:14:17	11:18:18	SF
32	00:23.4377	105.369	00:14:40	11:18:42	SF
33	00:23.3026	105.980	00:15:03	11:19:05	SF
34	00:23.3097	105.947	00:15:27	11:19:28	SF
35	00:23.2858	106.056	00:15:50	11:19:51	SF
36	00:44.5261	55.464	00:16:34	11:20:36	SFP
37	05:23.9614	7.623	00:21:58	11:25:60	SF
38	00:23.8665	103.476	00:22:22	11:26:24	SF
39	00:23.4591	105.273	00:22:46	11:26:47	SF
40	00:23.9889	102.948	00:23:10	11:27:11	SF
41	00:24.7680	99.709	00:23:34	11:27:36	SF
42	00:23.2561	106.191	00:23:58	11:27:59	SF
43	00:23.3925	105.572	00:24:21	11:28:23	SF
44	00:23.4202	105.447	00:24:44	11:28:46	SF
45	00:25.0511	98.582	00:25:10	11:29:11	SF

Timing and Scoring Information provided by Indy Racing Information System - Copyright INDYCAR 2021



May 27, 2021

Track:

May 27, 2021

USF2000 Championship

Report: Lap Report

USF2000 Test Session 1 Session:

Lap Data for Car 91 - Frazer, Billy (R)

for Car	91 - Frazer,	Billy (R)					Best Lap
	Lap	Time	Speed	Session Time	Lap TOD	TL	
	46	00:23.2125	106.391	00:25:33	11:29:34	SF	
	47	00:23.5196	105.002	00:25:56	11:29:58	SF	
	48	00:23.6009	104.640	00:26:20	11:30:22	SF	
	49	00:25.0600	98.547	00:26:45	11:30:47	SF	
	50	00:23.3436	105.793	00:27:08	11:31:10	SF	
	51	00:23.3507	105.761	00:27:32	11:31:33	SF	
	52	00:23.4128	105.481	00:27:55	11:31:57	SF	
	53	00:23.3549	105.742	00:28:18	11:32:20	SF	
	54	00:24.1729	102.164	00:28:43	11:32:44	SF	
	55	00:23.2643	106.154	00:29:06	11:33:07	SF	
	56	00:23.4129	105.480	00:29:29	11:33:31	SF	
	57	00:23.3262	105.872	00:29:53	11:33:54	SF	
	58	00:23.2982	106.000	00:30:16	11:34:18	SF	
	59	00:23.4325	105.392	00:30:39	11:34:41	SF	
	60	00:23.4636	105.252	00:31:03	11:35:04	SF	
	61	00:23.3565	105.735	00:31:26	11:35:28	SF	
	62	00:23.4869	105.148	00:31:50	11:35:51	SF	
	63	00:23.4631	105.255	00:32:13	11:36:15	SF	
	64	05:00.7229	8.212	00:37:14	11:41:15	SFP	
	65	00:34.2248	72.158	00:37:48	11:41:50	SF	
	66	00:23.4878	105.144	00:38:12	11:42:13	SF	
	67	00:23.3899	105.584	00:38:35	11:42:37	SF	
	68	00:23.2311	106.306	00:38:58	11:42:60	SF	
	69	00:23.2235	106.341	00:39:21	11:43:23	SF	
	70	00:23.3862	105.601	00:39:45	11:43:46	SF	
	71	00:23.2464	106.236	00:40:08	11:44:10	SF	
	72	00:23.1844	106.520	00:40:31	11:44:33	SF	
	73	00:23.3479	105.774	00:40:55	11:44:56	SF	
	74	00:23.6628	104.366	00:41:18	11:45:20	SF	
	75	00:23.4957	105.109	00:41:42	11:45:43	SF	
	76	00:23.3332	105.841	00:42:05	11:46:07	SF	
	77	00:23.2807	106.079	00:42:28	11:46:30	SF	
	78	00:23.6809	104.287	00:42:52	11:46:54	SF	
	79	00:23.2797	106.084	00:43:15	11:47:17	SF	
	80	00:23.3447	105.788	00:43:39	11:47:40	SF	
	81	00:23.2252	106.333	00:44:02	11:48:03	SF	
	82	00:23.2774	106.094	00:44:25	11:48:27	SF	
	83	00:23.3629	105.706	00:44:48	11:48:50	SF	
	84	00:23.2741	106.109	00:45:12	11:49:13	SF	

0.686 mile(s)



Event:Event Test at Lucas Oil RacewayTrack:Lucas Oil Raceway0.686 mile(s)Report:Lap ReportUSF2000 ChampionshipSession:USF2000 Test Session 1May 27, 2021

Lap Data for Car 92 - Round-Garrido, Matt

Lap	Time	Speed	Session Time	Lap TOD	TL
0	No Time	******	00:00:06	11:04:07	SFP
1	00:44.7792	55.151	00:00:50	11:04:52	SF
2	00:25.8895	95.390	00:01:16	11:05:18	SF
3	00:24.6530	100.174	00:01:41	11:05:43	SF
4	00:23.9652	103.049	00:02:05	11:06:06	SF
5	00:23.6505	104.421	00:02:28	11:06:30	SF
6	00:23.5871	104.701	00:02:52	11:06:54	SF
7	00:24.2685	101.762	00:03:16	11:07:18	SF
8	00:23.6516	104.416	00:03:40	11:07:42	SF
9	00:23.4480	105.322	00:04:03	11:08:05	SF
10	00:28.4243	86.883	00:04:32	11:08:33	SF

Report: Lap Report

USF2000 Test Session 1 Session:

Lap Data for Car 99 - Rowe, Myles (R)

for Car	99 - Rowe,	Myles (R)					Best Lap
	Lap	Time	Speed	Session Time	Lap TOD	TL	
	0	No Time	******	00:00:10	11:04:11	SFP	
	1	00:43.8832	56.277	00:00:54	11:04:55	SF	
	2	02:12.9537	18.575	00:03:07	11:07:08	SFP	
	3	00:31.4188	78.603	00:03:38	11:07:40	SF	
	4	00:23.9572	103.084	00:04:02	11:08:04	SF	
	5	00:24.2957	101.648	00:04:26	11:08:28	SF	
	6	02:10.7219	18.892	00:06:37	11:10:39	SFP	
	7	00:30.8664	80.009	00:07:08	11:11:10	SF	
	8	00:23.2053	106.424	00:07:31	11:11:33	SF	
	9	00:24.0451	102.707	00:07:55	11:11:57	SF	
	10	00:23.7037	104.186	00:08:19	11:12:20	SF	
	11	00:23.5600	104.822	00:08:42	11:12:44	SF	
	12	00:23.3651	105.696	00:09:06	11:13:07	SF	
	13	00:23.4648	105.247	00:09:29	11:13:31	SF	
	14	00:23.4401	105.358	00:09:53	11:13:54	SF	
	15	00:23.1561	106.650	00:10:16	11:14:17	SF	
	16	00:23.2584	106.181	00:10:39	11:14:41	SF	
	17	00:23.2404	106.263	00:11:02	11:15:04	SF	
	18	00:23.1359	106.743	00:11:25	11:15:27	SF	
	19	00:23.1110	106.858	00:11:49	11:15:50	SF	
	20	00:23.2931	106.023	00:12:12	11:16:13	SF	
	21	00:23.4640	105.251	00:12:35	11:16:37	SF	
	22	00:23.6840	104.273	00:12:59	11:17:01	SF	
	23	00:23.7703	103.894	00:13:23	11:17:24	SF	
	24	00:23.9220	103.236	00:13:47	11:17:48	SF	
	25	00:23.6856	104.266	00:14:10	11:18:12	SF	
	26	00:23.5023	105.079	00:14:34	11:18:36	SF	
	27	00:23.2887	106.043	00:14:57	11:18:59	SF	
	28	00:23.3832	105.614	00:15:21	11:19:22	SF	
	29	00:23.2711	106.123	00:15:44	11:19:45	SF	
	30	00:23.4692	105.227	00:16:07	11:20:09	SF	
	31	00:23.3959	105.557	00:16:31	11:20:32	SF	
	32	00:23.3416	105.803	00:16:54	11:20:56	SF	
	33	00:23.3767	105.644	00:17:17	11:21:19	SF	
	34	00:23.2993	105.995	00:17:41	11:21:42	SF	
	35	00:23.4355	105.379	00:18:04	11:22:06	SF	
	36	00:23.1388	106.730	00:18:27	11:22:29	SF	
	37	00:23.1050	106.886	00:18:50	11:22:52	SF	
	38	00:23.3176	105.911	00:19:14	11:23:15	SF	
	39	00:23.1314	106.764	00:19:37	11:23:38	SF	
	40	00:22.9689	107.519	00:19:60	11:24:01	SF	
	41	00:23.0593	107.098	00:20:23	11:24:24	SF	
	42	00:23.1248	106.794	00:20:46	11:24:48	SF	
	43	00:23.0272	107.247	00:21:09	11:25:11	SF	
	44	00:23.0537	107.124	00:21:32	11:25:34	SF	
	45	00:23.0702	107.047	00:21:55	11:25:57	SF	

Timing and Scoring Information provided by Indy Racing Information System - Copyright INDYCAR 2021



May 27, 2021

USF2000 Championship

Track:

0.686 mile(s)

USF2000 Championship

Report: Lap Report

USF2000 Test Session 1 Session:

Lap Data for Car 99 - Rowe, Myles (R)

Time 00:23.3379	Speed	Session Time		TL
00.53 3320	•	Session mile	Lap TOD	
00.20.0010	105.819	00:22:18	11:26:20	SF
00:23.1408	106.721	00:22:42	11:26:43	SF
00:23.1319	106.762	00:23:05	11:27:06	SF
00:23.0459	107.160	00:23:28	11:27:29	SF
00:23.2194	106.359	00:23:51	11:27:53	SF
00:23.0580	107.104	00:24:14	11:28:16	SF
00:23.1453	106.700	00:24:37	11:28:39	SF
00:23.1702	106.585	00:25:00	11:29:02	SF
00:23.1608	106.628	00:25:24	11:29:25	SF
00:23.1036	106.892	00:25:47	11:29:48	SF
00:23.1988	106.454	00:26:10	11:30:11	SF
00:22.9865	107.437	00:26:33	11:30:34	SF
00:22.9899	107.421	00:26:56	11:30:57	SF
00:23.1775	106.552	00:27:19	11:31:21	SF
00:23.1032	106.894	00:27:42	11:31:44	SF
00:23.0790	107.006	00:28:05	11:32:07	SF
00:23.0620	107.085	00:28:28	11:32:30	SF
				SF
			11:33:17	SF
				SFP
				SF
				SF
				SF
				SF SF
	00:23.2194 00:23.0580 00:23.1453 00:23.1702 00:23.1608 00:23.1036 00:23.1988 00:22.9865 00:22.9899 00:23.1775 00:23.1032	00:23.2194 106.359 00:23.0580 107.104 00:23.1453 106.700 00:23.1702 106.585 00:23.1608 106.628 00:23.1036 106.892 00:23.1988 106.454 00:22.9865 107.437 00:22.9899 107.421 00:23.1032 106.894 00:23.0620 107.085 00:23.0620 107.085 00:23.0620 107.085 00:23.0620 107.085 00:23.0620 107.085 00:23.0620 107.085 00:23.1325 106.759 00:23.4805 105.177 00:23.4805 105.177 00:23.1223 106.033 00:23.1223 106.836 00:23.1405 106.675 00:23.1506 106.675 00:23.1537 106.661 00:23.1537 106.661 00:23.1433 106.709 00:23.1433 106.766 04:01.6510 10.220 00:23.02	00:23.2194 106.359 00:23:51 00:23.0580 107.104 00:24:14 00:23.1453 106.700 00:24:37 00:23.1702 106.585 00:25:00 00:23.1008 106.628 00:25:24 00:23.1036 106.892 00:25:47 00:23.1988 106.454 00:26:10 00:22.9865 107.437 00:26:56 00:23.1775 106.552 00:27:19 00:23.1032 106.894 00:27:42 00:23.0790 107.006 00:28:05 00:23.1325 106.759 00:28:05 00:23.1325 106.759 00:28:05 00:23.1223 106.806 00:30:25 00:23.1223 106.675 00:31:11 00:23.1910 106.675 00:31:34 00:23.1910 106.675 00:33:07 00:23.1925 107.350 00:32:20 00:23.1926 107.350 00:33:30 00:23.1537 106.661 00:33:30 00:23.1537 106.661 00:33:44 </td <td>00:23.2194 106.359 00:23:51 11:27:53 00:23.0580 107.104 00:24:14 11:28:16 00:23.1453 106.700 00:24:37 11:28:39 00:23.1702 106.585 00:25:00 11:29:02 00:23.1608 106.628 00:25:24 11:29:25 00:23.1938 106.454 00:26:10 11:30:11 00:22.9865 107.437 00:26:56 11:30:57 00:23.1932 106.892 00:27:19 11:31:21 00:23.1032 106.894 00:27:42 11:31:44 00:23.020 107.095 00:28:05 11:32:07 00:23.020 107.085 00:28:05 11:32:30 00:23.1325 106.759 00:28:05 11:32:40 00:23.290 106.033 00:30:02 11:34:03 00:23.1325 106.759 00:28:15 11:32:43 00:23.1480 105.177 00:29:15 11:33:40 00:23.1223 106.806 00:30:22 11:34:03 00:23.1506 106.675</td>	00:23.2194 106.359 00:23:51 11:27:53 00:23.0580 107.104 00:24:14 11:28:16 00:23.1453 106.700 00:24:37 11:28:39 00:23.1702 106.585 00:25:00 11:29:02 00:23.1608 106.628 00:25:24 11:29:25 00:23.1938 106.454 00:26:10 11:30:11 00:22.9865 107.437 00:26:56 11:30:57 00:23.1932 106.892 00:27:19 11:31:21 00:23.1032 106.894 00:27:42 11:31:44 00:23.020 107.095 00:28:05 11:32:07 00:23.020 107.085 00:28:05 11:32:30 00:23.1325 106.759 00:28:05 11:32:40 00:23.290 106.033 00:30:02 11:34:03 00:23.1325 106.759 00:28:15 11:32:43 00:23.1480 105.177 00:29:15 11:33:40 00:23.1223 106.806 00:30:22 11:34:03 00:23.1506 106.675

